# Nedgroup Investments Select Growth Fund of Funds



Minimum Disclosure Document Class: C1 Date: As At 31 January 2024 Risk profile Portfolio attributes Medium Fund related risks Investment objectives Investment policy Low risk High risk • Steady growth of capital with short term capital Multiple asset class portfolio. • Equity and property investments are volatile by Appropriate term nature and subject to potential capital loss. For losses. • Primarily cash, bonds, equity and listed property, in credit and income instruments, while unlikely, Minimum: 5 years South Africa and offshore. Equally weighted blend of five multi-asset funds. capital loss may also occur due to an event like the • 80% allocation to active + 20% allocation to Maximum 75% equity exposure. default of an issuer. **Risk measures** Fund Equity passive. Offshore exposure limited to 45%. • The portfolio may be subject to currency Index Diversified across asset classes and investment fluctuations due to its international exposure. Derivative financial instruments are permitted. styles. Volatility (5 years) 11.2% 17.1% Rebalanced guarterly. Maximum drawdown (since inception) -23.9% -35.2% Fund return range Min. Avg. Max. -12.4% 9.4% 1 year return range

### Fund information

5 year return range (pa)

| ASISA category<br>Benchmark<br>Inception date<br>Fund size<br>Regulation 28 compliant        | South African - Multi As<br>Equity<br>SA Inflation + 5%<br>02 January 2008<br>R 2 120 million<br>Yes | set - High                              |
|--|--|---|
| Fee information  | Excl VAT   | Incl VAT                                |
| Fund management fee<br>Fund expenses<br><b>Total expense ratio</b><br>Fund transacting costs | 1.21%  | 1.39%<br>0.09%<br><b>1.48%</b><br>0.23% |
| Total investment charges   |  | 1.71%                                   |

7.2%

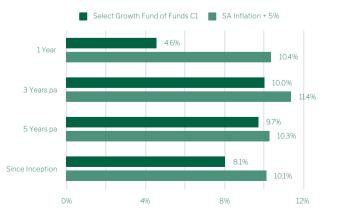
8.7%

### Performance profile

#### Rolling five year returns

**Important Note:** Historic rolling performance data will be available when the period since this fund class was launched is greater than the appropriate term.

#### Periodic performance<sup>1</sup>



# Nedgroup Investments Select Growth Fund of Funds



#### Class: C1

A

٨

TAX

About the fund manager

#### Date: As At 31 January 2024

Nedgroup Investments Multi-Manager is a dedicated asset management

division within Nedgroup Investments that consists of a diverse team of investment professionals based in Cape Town and London. We

Diversified across asset classes and investment styles

Combines passive and active investments

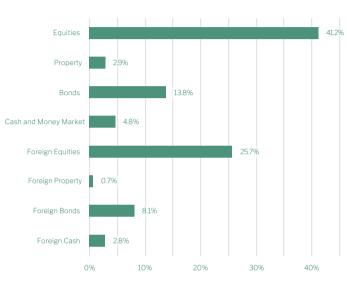
specialise in asset allocation and fund manager research and base our

investment decisions on fundamentally-driven research.

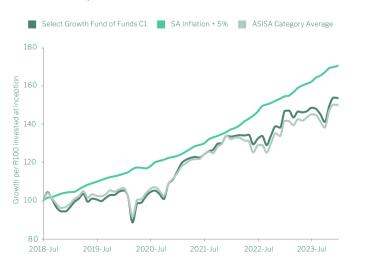
Simple and cost-efficient

The Benefits of Investing with us

#### Portfolio structure



#### Cumulative performance

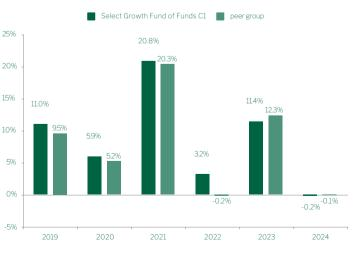


#### Manager selection

Minimum Disclosure Document



#### Calendar year returns



Ongoing manager due diligence performed

Rebalanced quarterly

Tax-efficient

## Nedgroup Investments Select Growth Fund of Funds



Class: C1

General information

Intermediary Services Act (ESP No. 1652).

Investment manager

#### Date: As At 31 January 2024

Nedgroup Investment Advisors (Pty) Ltd is authorised as a Financial Services Provider under the Financial Advisory and

Minimum Disclosure Document

Semi-annually

December 2023 35.29 cpu 80.10 cpu

### Income distributions

| Distribution frequency   |  |
|--------------------------|--|
| Latest distribution date |  |
| Latest distribution      |  |
| Previous 12 months       |  |

Definitions

- 1) The annualized total return is the average return earned by an investment each year over a given time period. Performance is calculated for the portfolio and individual investment performance may differ as a result of initial fees, the actual investment, the actual investment date, the date of reinvestment and dividend withholding tax. Due to the delayed release of inflation data, relevant benchmarks will lag by one month. Data source: © Morningstar Inc. All rights reserved.
- 2) Total Expense Ratio (TER), expressed as a percentage of the Fund class, relates to expenses incurred in the administration of the Fund class. The annual management fee includes fees charged by the underlying Funds into which the Fund of Funds invests A higher TER does not necessarily imply a poor return, nor does a low TER imply a good return. The current TER may not necessarily be an accurate indication of future TERs. Transaction Costs (TC), expressed as a percentage of the Fund class, relate to the costs incurred in buying and selling the underlying assets of the Fund class. TC are a necessary cost in administering the Fund class and impact Fund class returns. It should not be considered in isolation as returns may be impacted by other factors over time including market returns, the type of Fund, the investment decisions of the Fund class are calculated on an annualised basis, beginning 2020-10-01 and ending 2023-09-30. Where the Fund class is less than 3 years old, the TER and Transaction Costs cannot be determined accurately because of the Financial Product. Calculations are based on actual data is not available.

3) The Equity Index referred to under Risk measure is the FTSE/JSE All Share Index (ALSI).

#### Disclaimer

Nedgroup Collective Investments (RF) Proprietary Limited is an authorised Collective Investment Scheme Manger and the representative of Nedgroup Investments Funds PLC in terms of the Collective Investment Schemes Control Act 45 of 2002. It is also a member of the Association of Savings & Investment South Africa (ASISA).

The Standard Bank of South Africa Limited is the registered trustee. Contact details: Standard Bank, Po Box 54, Cape Town 8000. Email: Trustee-compliance@standardbank.co.za, Tel: 021 401 2002.

Collective Investments Schemes are generally medium to long term investments. The value of your investment may go down as well as up. Past performance is not necessarily a guide to future performance. Nedgroup Investments does not guarantee the performance of your investment and even if forecasts about the expected future performance are included you will carry the investment and market risk, which includes the possibility of losing capital.

Funds are valued daily at 15:00. Instructions must reach us before 14:00 (12:00 for money market funds) to ensure same day value. Prices are published daily on our website and in selected major newspapers.

Our funds are traded at ruling prices and can engage in borrowing and scrip lending. Some portfolios may hold foreign securities including foreign CIS funds. As a result, the fund may face material risks, which could include, foreign exchange risks, macro-economic risks and potential constraints on liquidity and the repatriation of funds, etc. Nedgroup Investments has the right to close funds to new investors in order to manage it more efficiently.

A schedule of all fees, charges and maximum financial planner fees is available on request. A fund of funds may only invest in other funds and a feeder fund may only invest in another single fund. Both will have funds that levy their own charges, which could result in a higher fee structure.

#### Nedgroup Investments contact details

- Tel 0860 123 263 (RSA only)
- Tel +27 21 412 2003 (Outside RSA)
- Email clientservices@nedgroupinvestments.co.za

For further information on the fund please visit: www.nedgroupinvestments.com