Nedgroup Investments SA Equity Fund



Minimum Disclosure Document

Risk profile High Low risk

Date: As At 29 February 2024

Appropriate term

Minimum: 7 years

Class:R

Risk measures		Fund	Equity Index
Volatility (5 years) Maximum drawdown (since inception)		18.4% -14.4%	17.1% -15.6%
Fund return range	Min.	Avg.	Max.
1 year return range	-8.7%	9.5%	25.7%

Portfolio attributes



Investment objectives

- The primary investment objective of the fund is long-term capital growth.
- Suited for investors who require exposure to listed South African equity securities.

Investment policy

the Act, and the Regulations.

- A concentrated share portfolio selected from the FTSE/JSE All Share Index.
- Active investment approach to portfolio management using a valuation-based framework.
 Can invest in listed and unlisted financial instruments, in accordance with the provision of



• Equity investments are volatile by nature and subject to potential capital loss.

Fund information

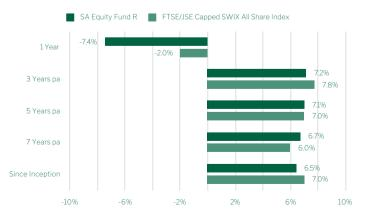
ASISA category Benchmark Inception date Fund size Regulation 28 compliant	South African - Equity - General FTSE/JSE Capped SWIX All Share Index 27 March 2014 R 4 314 million No		
Fee information		Excl VAT	Incl VAT
Fund management fee Fund expenses Total expense ratio Fund transacting costs		1.00%	1.15% 0.03% 1.18% 0.16%
Total investment charges			1.34%

Performance profile

Rolling seven year returns

Important Note: Historic rolling performance data will be available when the period since this fund class was launched is greater than the appropriate term.

Periodic performance¹



Nedgroup Investments SA Equity Fund



Minimum Disclosure Document

Top 10 holdings

25.2%

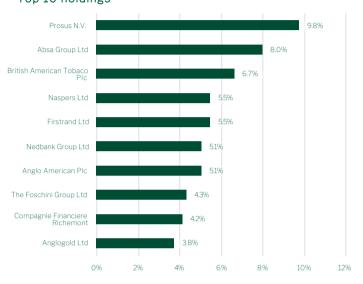
26.1%

24.7%

30%

14.0%

20%



Date: As At 29 February 2024

About the fund manager

Class:R

Laurium Capital is an independently owned investment manager that was founded in 2008. The broad investment team is comprised of experienced analysts covering listed companies in South Africa and the Rest of Africa. This team utilises real-time communication technology to ensure continuous and robust debate. The South African equity strategy is a core part of the business and incorporates the teams experience of managing hedge fund strategies. Laurium has managed the SA Equity Fund since inception in 2014.

Investment philosophy

Identifying and taking advantage of economic cycles and market trends is an important component of the investment process.

The focus is predominantly on individual stock selection to create a concentrated portfolio.



0

Ē

Laurium systematically evaluate each share, utilising both absolute and relative valuation methodologies.

Macro-economic considerations are an essential overlay to portfolio construction and risk management.

Cumulative performance

0%

Portfolio structure

Basic Materials

Consumer Goods

Consumer Services

Telecommunications

Cash and money market

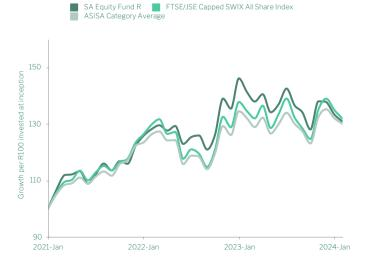
Financials

Real Estate

Industrials

0.7%

32%



10%

Nedgroup Investments SA Equity Fund

Laurium Capital (Pty) Ltd is authorised as a Financial Services Provider under the Financial Advisory and Intermediary Services Act (FSP



Class:R

General information

Investment manager

Date: As At 29 February 2024

Minimum Disclosure Document

Definitions

No. 34142.)

1) The annualized total return is the average return earned by an investment each year over a given time period. Performance is calculated for the portfolio and individual investment performance may differ as a result of initial fees, the actual investment, the actual investment date, the date of reinvestment and dividend withholding tax. Due to the delayed release of inflation data, relevant benchmarks will lag by one month. Data source: @ Morningstar Inc. All rights reserved.

2) Total Expense Ratio (TER), expressed as a percentage of the Fund class, relates to expenses incurred in the administration of the Fund class. A higher TER does not necessarily imply a poor return, nor does a low TER imply a good return. The current TER may not necessarily be an accurate indication of future TERs. Transaction Costs (TC), expressed as a percentage of the Fund class, relate to the costs incurred in buying and selling the underlying assets of the Fund class. TC are a necessary cost in administering the Fund class. and impact Fund class returns. It should not be considered in isolation as returns may be impacted by other factors over time including market returns, the type of Fund, the investment decisions of the investment manager and the TER. The Total Investment Charges expressed as a percentage of the Fund class, relates to all investment costs of the Fund class. Both the TER and TC of the Fund class are calculated on an annualised basis, beginning 2021-02-22 and ending 2023-12-31. Where the Fund class is less than 3 years old, the TER and Transaction Costs cannot be determined accurately because of the short life span of the Financial Product. Calculations are based on actual data where possible and best estimates where actual data is not available.

3) The Equity Index referred to under Risk measure is the FTSE/JSE All Share Index (ALSI).

Disclaimer

Nedgroup Collective Investments (RF) Proprietary Limited is an authorised Collective Investment Scheme Manger and the representative of Nedgroup Investments Funds PLC in terms of the Collective Investment Schemes Control Act 45 of 2002. It is also a member of the Association of Savings & Investment South Africa (ASISA).

The Standard Bank of South Africa Limited is the registered trustee. Contact details; Standard Bank, Po Box 54, Cape Town 8000. Email: Trustee-compliance@standardbank.co.za, Tel: 021 401 2002.

Collective Investments Schemes are generally medium to long term investments. The value of your investment may go down as well as up. Past performance is not necessarily a guide to future performance. Nedgroup Investments does not guarantee the performance of your investment and even if forecasts about the expected future performance are included you will carry the investment and market risk, which includes the possibility of losing capital.

Funds are valued daily at 15:00. Instructions must reach us before 14:00 (12:00 for money market funds) to ensure same day value. Prices are published daily on our website and in selected major newspapers.

Our funds are traded at ruling prices and can engage in borrowing and scrip lending. Some portfolios may hold foreign securities including foreign CIS funds. As a result, the fund may face material risks, which could include, foreign exchange risks, macro-economic risks and potential constraints on liquidity and the repatriation of funds, etc. Nedgroup Investments has the right to close funds to new investors in order to manage it more efficiently.

A schedule of all fees, charges and maximum financial planner fees is available on request.

Annually

5.30 cpu

5.30 cpu

December 2023

Nedgroup Investments contact details

Tel 0860 123 263 (RSA only)

Income distributions

Distribution frequency

Latest distribution date

Latest distribution

Previous 12 months

- Tel +27 21 412 2003 (Outside RSA)
- clientservices@nedgroupinvestments.co.za Fmail

For further information on the fund please visit: www.nedgroupinvestments.com