Nedgroup Investments Select Equity Fund of Funds





Class: S Date: As At 29 February 2024 Risk profile Portfolio attributes High Investment objectives Low risk High risk Appropriate term and capital losses. Minimum: 7 years **Risk measures** Fund Equity passive. Index styles. Volatility N/A N/A Rebalanced guarterly. Maximum drawdown (since inception) -12.3% -15.6% Fund return range Min. Avg. Max. -4.0% 6.3% 1 year return range N/A N/A 7 year return range (pa) Performance profile Fund information

0.23%

1.49%

ASISA category Benchmark Inception date Fund size Regulation 28 compliant	South African - Multi Asset - Flexible SA Inflation + 6.5% 01 March 2021 R 183 million No	
Fee information	Excl VAT	Incl VAT
Fund management fee Fund expenses Total expense ratio	1.13%	1.30% -0.04% 1.26%

Fund transacting costs

Total investment charges

- Capital growth with short to medium term volatility
- Equally weighted blend of five equity funds.
- 80% allocation to active + 20% allocation to
- Diversified across asset classes and investment



- Maximum 100% equity exposure.
- Offshore exposure limited to 45%.
- Derivative financial instruments are permitted.

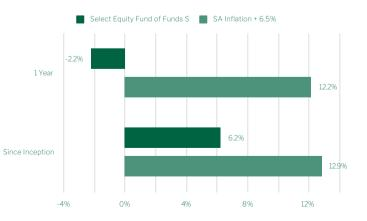


- Equity and property investments are volatile by nature and subject to potential capital loss. For credit and income instruments, while unlikely, capital loss may also occur due to an event like the default of an issuer.
- The portfolio may be subject to currency fluctuations due to its international exposure.

Rolling seven year returns

Important Note: Historic rolling performance data will be available when the period since this fund class was launched is greater than the appropriate term.

Periodic performance¹



Nedgroup Investments Select Equity Fund of Funds



About the fund manager

Date: As At 29 February 2024

Nedgroup Investments Multi-Manager is a dedicated asset management

division within Nedgroup Investments that consists of a diverse team of

Diversified across asset classes and investment styles

Combines passive and active investments

Ongoing manager due diligence performed

specialise in asset allocation and fund manager research and base our

investment professionals based in Cape Town and London. We

The Benefits of Investing with us

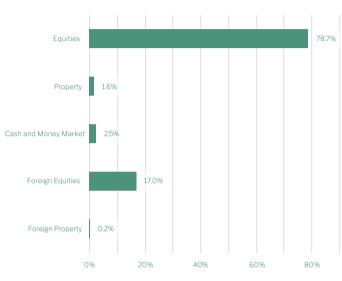
investment decisions on fundamentally driven research.

Simple and cost-efficient

Rebalanced quarterly

Tax-efficient

Portfolio structure



Cumulative performance

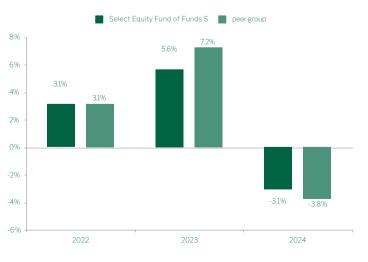
Select Equity Fund of Funds S
SA Inflation + 6.5%
ASISA Category Average
150
130
100
100
100
001
2021-Mar
2022-Mar
2022-Mar

Manager selection

Minimum Disclosure Document



Calendar year returns



Class:S

A

٨

TAX

 $\langle \cdot \rangle$

Nedgroup Investments Select Equity Fund of Funds



Minimum Disclosure Document

General information

Investment manager

Nedgroup Investment Advisors (Pty) Ltd is authorised as a Financial Services Provider under the Financial Advisory and Intermediary Services Act (FSP No. 1652).

Income distributions

Distribution frequency	Annually
Latest distribution date	December 2023
Latest distribution	49.98 cpu
Previous 12 months	49.98 cpu

Definitions

Class: S

- 1) The annualized total return is the average return earned by an investment each year over a given time period. Performance is calculated for the portfolio and individual investment performance may differ as a result of initial fees, the actual investment, the actual investment date, the date of reinvestment and dividend withholding tax. Due to the delayed release of inflation data, relevant benchmarks will lag by one month. Data source: © Morningstar Inc. All rights reserved.
- 2) Total Expense Ratio (TER), expressed as a percentage of the Fund class, relates to expenses incurred in the administration of the Fund class. The annual management fee includes fees charged by the underlying Funds into which the Fund of Funds invests A higher TER does not necessarily imply a poor return, nor does a low TER imply a good return. The current TER may not necessarily be an accurate indication of future TERs. Transaction Costs (TC), expressed as a percentage of the Fund class, relate to the costs incurred in buying and selling the underlying assets of the Fund class. TC are a necessary cost in administering the Fund class and impact Fund class returns. It should not be considered in isolation as returns may be impacted by other factors over time including market returns, the type of Fund, the investment decisions of the investment manager and the TER. The Total Investment Charges expressed as a percentage of the Fund class. Both the TER and TC of the Fund class are calculated on an annualised basis, beginning 2021-03-01 and ending 2023-12-31. Where the Fund class is less than 3 years old, the TER and Transaction Costs cannot be determined accurately because of the Short life span of the Financial Product. Calculations are based on actual data where actual data is not available.

3) The Equity Index referred to under Risk measure is the FTSE/JSE All Share Index (ALSI).

Date: As At 29 February 2024

Disclaimer

Nedgroup Collective Investments (RF) Proprietary Limited is an authorised Collective Investment Scheme Manger and the representative of Nedgroup Investments Funds PLC in terms of the Collective Investment Schemes Control Act 45 of 2002. It is also a member of the Association of Savings & Investment South Africa (ASISA).

The Standard Bank of South Africa Limited is the registered trustee. Contact details: Standard Bank, Po Box 54, Cape Town 8000. Email: Trustee-compliance@standardbank.co.za, Tel: 021 401 2002.

Collective Investments Schemes are generally medium to long term investments. The value of your investment may go down as well as up. Past performance is not necessarily a guide to future performance. Nedgroup Investments does not guarantee the performance of your investment and even if forecasts about the expected future performance are included you will carry the investment and market risk, which includes the possibility of losing capital.

Funds are valued daily at 15:00. Instructions must reach us before 14:00 (12:00 for money market funds) to ensure same day value. Prices are published daily on our website and in selected major newspapers.

Our funds are traded at ruling prices and can engage in borrowing and scrip lending. Some portfolios may hold foreign securities including foreign CIS funds. As a result, the fund may face material risks, which could include, foreign exchange risks, macro-economic risks and potential constraints on liquidity and the repatriation of funds, etc. Nedgroup Investments has the right to close funds to new investors in order to manage it more efficiently.

A schedule of all fees, charges and maximum financial planner fees is available on request. A fund of funds may only invest in other funds and a feeder fund may only invest in another single fund. Both will have funds that levy their own charges, which could result in a higher fee structure.

Nedgroup Investments contact details

- Tel 0860 123 263 (RSA only)
- Tel +27 21 412 2003 (Outside RSA)
- Email clientservices@nedgroupinvestments.co.za

For further information on the fund please visit: www.nedgroupinvestments.com