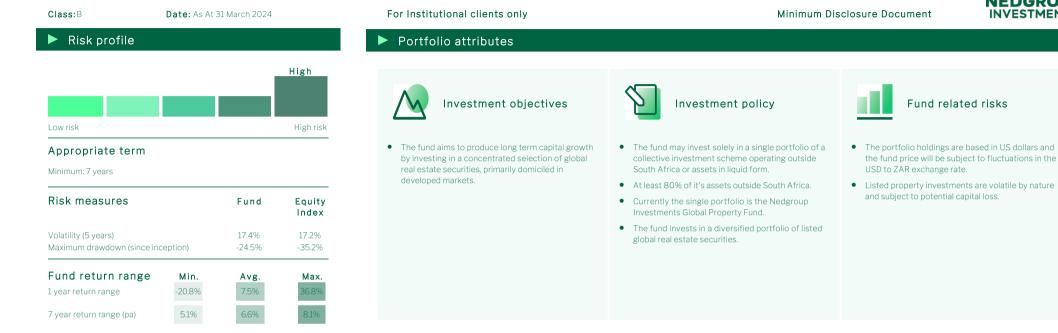
## Nedgroup Investments Global Property Feeder Fund





Performance profile

#### Fund information

Fund transacting costs

Total investment charges

| ASISA category<br>Benchmark<br>Inception date<br>Fund size<br>Regulation 28 compliant | Global - Real Estate - Gen<br>ASISA Category Average<br>09 July 2016<br>R 1 661 million<br>No | eral                           |
|---|---|--------------------------------|
| Fee information   | Exci VAT  | Incl VAT                       |
| Fund management fee<br>Fund expenses<br>Total expense ratio                           | 1.10%   | 1.10%<br>0.11%<br><b>1.21%</b> |

# Rolling seven year returns

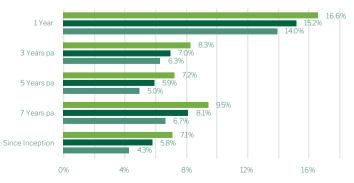
0.10%

1.31%

**Important Note:** Historic rolling performance data will be available when the period since this fund class was launched is greater than the appropriate term.

#### Periodic performance<sup>1</sup>

Global Property Feeder Fund B Gross returns Global Property Feeder Fund B ASISA Category Average



## Nedgroup Investments Global Property Feeder Fund



Class:B

2

Date: As At 31 March 2024

#### For Institutional clients only

### About the fund manager

Resolution Capital is a specialist investment manager that focuses on managing global listed real estate securities. Resolution Capital was established in 2004 and is based in Sydney, with offices in New York. Their disciplined investment process emphasises a global sectoral perspective and utilises a multi-portfolio manager approach. The investment team has an enviable breadth and depth of dedicated listed real estate experience. Resolution has managed the Global Property fund since inception in 2016.

#### Investment philosophy



There is a bias for properties in major cities with prime locations, robust tenant demand and landlord pricing power.

The team scrutinises company financials to identify recurring earnings, growth visibility and strong balance sheets.

₽ Stewardship is crucial and is defined as an ESG culture, disciplined capital management and superior asset (property) management.

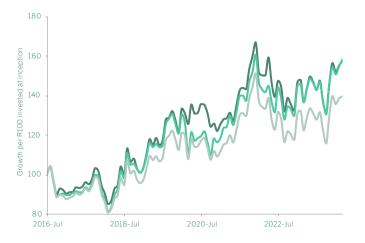
Resolution is a global leader on responsible investing in Global REITs.

Industry allocation Real Estate - Development 12% Cash & Cash Equivalents 15% REIT - Hotel & Motel 29% Real Estate Services 4.0% REIT - Office 4.7% REIT - Diversified 5.5% Real Estate - Diversified 6.5% REIT - Healthcare Facilities 10.0% REIT - Specialty 12.6% REIT - Industrial 15.1% **REIT** - Residential 15.8% 20.3% REIT - Retail 0.0% 5.0% 10.0% 15.0% 20.0%

#### Cumulative performance

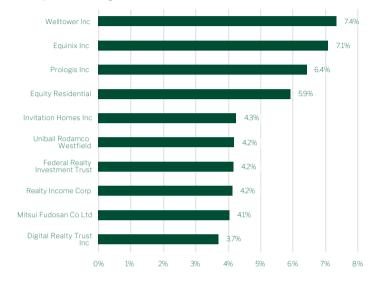


Global Property Feeder Fund B FTSE EPRA Nareit Developed Index ASISA Category Average



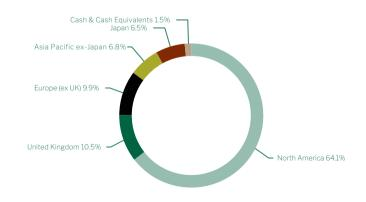
#### Top 10 holdings

Minimum Disclosure Document



#### Geographic diversification

25.0%



### Nedgroup Investments Global Property Feeder Fund



Class:B

Date: As At 31 March 2024

For Institutional clients only

General information

#### Investment manager

Resolution Capital Limited is authorised and regulated by the Australian Securities and Investment Commission (ASIC)

#### Income distributions

Distribution frequencyAnnuallyLatest distribution dateDecember 2023Latest distribution2.55 cpuPrevious 12 months2.55 cpu

Definitions

- 1) The annualized total return is the average return earned by an investment each year over a given time period. Performance is calculated for the portfolio and individual investment performance may differ as a result of initial fees, the actual investment, the actual investment date, the date of reinvestment and dividend withholding tax. Due to the delayed release of inflation data, relevant benchmarks will lag by one month. Data source: © Morningstar Inc. All rights reserved.
- 2) Total Expense Ratio (TER), expressed as a percentage of the Fund class, relates to expenses incurred in the administration of the Fund class. The annual management fee includes fees charged by the offshore Fund into which the Feeder Fund invests. A higher TER does not necessarily imply a poor return, nor does a low TER imply a good return. The current TER may not necessarily be an accurate indication of future TERs. Transaction Costs (TC), expressed as a percentage of the Fund class, relate to the costs incurred in buying and selling the underlying assets of the Fund class. TC are a necessary cost in administering the Fund class returns. It should not be considered in isolation as returns may be impacted by other factors over time including market returns, the type of Fund, the investment decisions of the Fund class. Both the TER and TC of the Fund class are calculated on an annualised basis, beginning 2020-10-01 and ending 2023-12-31. Where the Fund class is less than 3 years old, the TER and Transaction Costs cannot be determined accurately because of the Financial Product. Calculations are based on actual data is not available.

3) The Equity Index referred to under Risk measure is the FTSE/JSE All Share Index (ALSI).

#### Disclaimer

Nedgroup Collective Investments (RF) Proprietary Limited is an authorised Collective Investment Scheme Manger and the representative of Nedgroup Investments Funds PLC in terms of the Collective Investment Schemes Control Act 45 of 2002. It is also a member of the Association of Savings & Investment South Africa (ASISA).

The Standard Bank of South Africa Limited is the registered trustee. Contact details: Standard Bank, Po Box 54, Cape Town 8000. Email: Trustee-compliance@standardbank.co.za, Tel: 021 401 2002.

Collective Investments Schemes are generally medium to long term investments. The value of your investment may go down as well as up. Past performance is not necessarily a guide to future performance. Nedgroup Investments does not guarantee the performance of your investment and even if forecasts about the expected future performance are included you will carry the investment and market risk, which includes the possibility of losing capital.

Funds are valued daily at 15:00. Instructions must reach us before 14:00 (12:00 for money market funds) to ensure same day value. Prices are published daily on our website and in selected major newspapers.

Our funds are traded at ruling prices and can engage in borrowing and scrip lending. Some portfolios may hold foreign securities including foreign CIS funds. As a result, the fund may face material risks, which could include, foreign exchange risks, macro-economic risks and potential constraints on liquidity and the repatriation of funds, etc. Nedgroup Investments has the right to close funds to new investors in order to manage it more efficiently.

Minimum Disclosure Document

A schedule of all fees, charges and maximum financial planner fees is available on request. A fund of funds may only invest in other funds and a feeder fund may only invest in another single fund. Both will have funds that levy their own charges, which could result in a higher fee structure.

#### Nedgroup Investments contact details

- Tel 0860 123 263 (RSA only)
- Tel +27 21 412 2003 (Outside RSA)
- Email clientservices@nedgroupinvestments.co.za

For further information on the fund please visit: www.nedgroupinvestments.com