# Nedgroup Investments Managed Fund



Minimum Disclosure Document



### Minimum: 5 years

| <b>Risk measures</b><br>Volatility (5 years)<br>Maximum drawdown (since inception) |                      | Fund<br>12.1%<br>-23.9% | Equity<br>Index<br>17.1%<br>-35.2% |
|--|----------------------|-------------------------|------------------------------------|
|  |                      |                         |                                    |
| Fund return range  | Min.                 | Avg.                    | Max.                               |
| Fund return range  | <b>Min.</b><br>-8.7% | <b>Avg.</b><br>9.3%     | <b>Max.</b><br>43.2%               |

### Portfolio attributes





• A multi-asset fund with the main objective of achieving long term capital growth, while protecting against capital loss. Returns are expected to be delivered through capital growth and moderate levels of income distributions.

Investment objectives

Investment policy

- Regulation 28 compliant multiple asset class portfolio.
- Primarily South African equities, bonds, cash and listed property.
- Maximum 75% equity exposure.
- South African domestic assets only.
- Derivative financial instruments are permitted.
- Underlying collective investment schemes may be held.

# Fund related risks

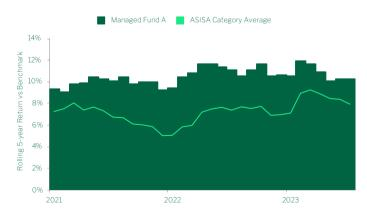
- Equity and property investments are volatile by nature and subject to potential capital loss.
- Fixed income instruments, including corporate and government bonds, may experience capital loss in the event an issuer defaults on their interest or principal payments.

# Fund information

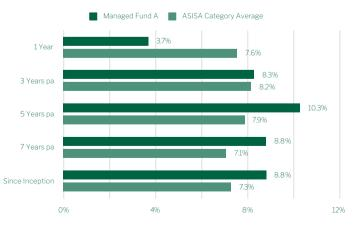
| ASISA category<br>Benchmark<br>Inception date<br>Fund size<br>Regulation 28 compliant                           | South African - Multi Asset - High<br>Equity<br>ASISA Category Average<br>01 November 2016<br>R 1 404 million<br>Yes |   |  |
|---|--|---|--|
| Fee information   | Excl VAT   | Incl VAT  |  |
| Fund management fee<br>Fund expenses<br>Total expense ratio<br>Fund transacting costs<br>Total investment charg | 1.35%  | 1.55%<br>0.04%<br><b>1.59%</b><br>0.57%<br><b>2.16%</b> |  |

### Performance profile

# Rolling five year returns



# Periodic performance<sup>1</sup>



# Nedgroup Investments Managed Fund



Ē

2

single position.

Truffle Asset Management is an owner managed business established in 2008. Truffle has a stable and diverse team of investment

professionals with a vast depth and breadth of experience across South African equity, fixed income, asset allocation and global markets. Truffle

has built an exceptional reputation managing balanced funds for more than ten years, utilising a consistent investment process. The

Truffle seeks to take advantage of the opportunity posed

They construct portfolios on the notion that market

Experienced and skilled managers exploit such

opportunities via a disciplined investment process.

They assess the relative attractiveness of investments and

construct portfolios within their proprietary risk framework.

Truffle are measured in their approach, maximising independent positions without excessive exposure to any

investment team at Truffle has run the Managed Fund since 2015.

# Portfolio structure

Property

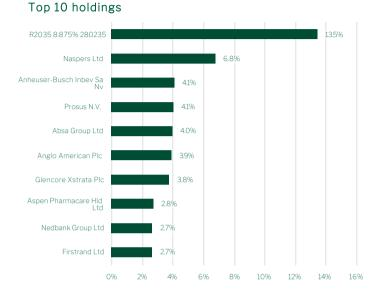
Bonds

Cash and money market

# Minimum Disclosure Document

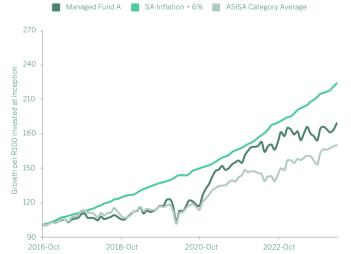
71.3%

80%



# Cumulative performance

0%



23.3%

40%

60%

20%

2.8%

Class: A

About the fund manager

Investment philosophy

by short term market inefficiencies.

efficiency returns in the long run.

Date: As At 30 April 2024

# Nedgroup Investments Managed Fund

Class: A

### Date: As At 30 April 2024

General information

## Investment manager

Truffle Asset Management (Pty) Ltd (Truffle) is authorised as a Financial Services Provider under the Financial Advisory and Intermediary Services Act (FSP No. 36584). Truffle Asset Management was established in 2008.

# Income distributions

| Semi-annually |  |
|---------------|--|
| December 2023 |  |
| 12.57 cpu     |  |
| 22.51 cpu     |  |
|               |  |

# Definitions

- 1) The annualized total return is the average return earned by an investment each year over a given time period. Performance is calculated for the portfolio and individual investment performance may differ as a result of initial fees, the actual investment, the actual investment date, the date of reinvestment and dividend withholding tax. Due to the delayed release of inflation data, relevant benchmarks will lag by one month. Data source: © Morningstar Inc. All rights reserved.
- 2) Total Expense Ratio (TER), expressed as a percentage of the Fund class, relates to expenses incurred in the administration of the Fund class. A higher TER does not necessarily imply a poor return, nor does a low TER imply a good return. The current TER may not necessarily be an accurate indication of future TERs. Transaction Costs (TC), expressed as a percentage of the Fund class, relate to the costs incurred in buying and selling the underlying assets of the Fund class. TC are a necessary cost in administering the Fund class and impact Fund class returns. It should not be considered in isolation as returns may be impacted by other factors over time including market returns, the type of Fund, the investment decisions of the investment decisions of the Fund class. Both the TER and TC of the Fund class is percentage of the Short life span of the Fund class is less than 3 years old, the TER and Transaction Costs cannot be determined accurately because of the short life span of the Financial Product. Calculations are based on actual data where possible and best estimates where actual data is not available.
- 3) The Equity Index referred to under Risk measure is the FTSE/JSE All Share Index (ALSI).
- 4) Following a successful ballot, the Nedgroup Investments Managed Fund's investment policy was changed to exclude all offshore assets from 1st November 2016. Based on industry guidance, the fund's track record up until 31st October 2016 may no longer be published. The Fund Factsheet as at 31 October 2016 is available on the Managed Fund's profile page of our website www.nedgroupinvestments.co.za for information purposes.

# Disclaimer

Nedgroup Collective Investments (RF) Proprietary Limited is an authorised Collective Investment Scheme Manger and the representative of Nedgroup Investments Funds PLC in terms of the Collective Investment Schemes Control Act 45 of 2002. It is also a member of the Association of Savings & Investment South Africa (ASISA).

The Standard Bank of South Africa Limited is the registered trustee. Contact details: Standard Bank, PO Box 54, Cape Town 8000. Email: Trustee-compliance@standardbank.co.za, Tel: 021 401 2002.

Collective Investments Schemes are generally medium to long term investments. The value of your investment may go down as well as up. Past performance is not necessarily a guide to future performance. Nedgroup Investments does not guarantee the performance of your investment and even if forecasts about the expected future performance are included you will carry the investment and market risk, which includes the possibility of losing capital.

Funds are valued daily at 15:00. Instructions must reach us before 14:00 (12:00 for money market funds) to ensure same day value. Prices are published daily on our website and in selected major newspapers.

Our funds are traded at ruling prices and can engage in borrowing and scrip lending. Some portfolios may hold foreign securities including foreign CIS funds. As a result, the fund may face material risks, which could include, foreign exchange risks, macro-economic risks and potential constraints on liquidity and the repatriation of funds, etc. Nedgroup Investments has the right to close funds to new investors in order to manage it more efficiently.

Minimum Disclosure Document

A schedule of all fees, charges and maximum financial planner fees is available on request.

## Nedgroup Investments contact details

- Tel 0860 123 263 (RSA only)
- Tel +27 21 412 2003 (Outside RSA)
- Email clientservices@nedgroupinvestments.co.za

For further information on the fund please visit: www.nedgroupinvestments.com

