# Nedgroup Investments Select Income Fund of Funds



Risk profile Portfolio attributes Low Investment objectives Investment policy Fund related risks Low risk High risk Maximize income with a focus on capital Multiple asset class portfolio. • Equity and property investments are volatile by Appropriate term nature and subject to potential capital loss. For preservation. • Primarily cash, bonds, equity and listed property, in credit and income instruments, while unlikely, Minimum: 6 months South Africa and offshore. Equally weighted blend of three multi-asset capital loss may also occur due to an event like the income funds. Maximum 10% equity exposure. default of an issuer. **Risk measures** Fund Bond Diversified across asset classes and investment Offshore exposure limited to 45%. The portfolio may be subject to currency Index styles. fluctuations due to its international exposure. Derivative financial instruments are permitted. Rebalanced guarterly. Volatility (5 years) 2.7% 17.1% Maximum drawdown (since inception) -4.7% -35.2% Fund return range Min. Avg. Max. 3.2% 1 year return range

# Fund information

Class: B2

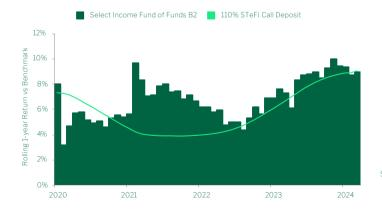
Fee information	
Regulation 28 compliant	Yes
Fund size	R 1 171 million
Inception date	01 February 2019
Benchmark	110% STeFI Call Deposit
ASISA category	South African - Multi Asset - Income

Date: As At 30 April 2024

Fee mornation	EXCLVAT	Inci VAI
Fund management fee Fund expenses Total expense ratio	0.58%	0.67% 0.06% <b>0.73%</b>
Fund transacting costs		0.01%
Total investment charges		0.74%

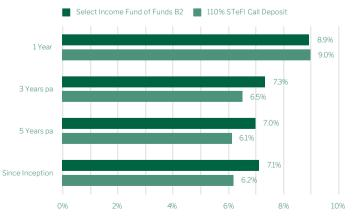
# Performance profile

## Rolling one year returns



# Periodic performance<sup>1</sup>

Minimum Disclosure Document



# Nedgroup Investments Select Income Fund of Funds



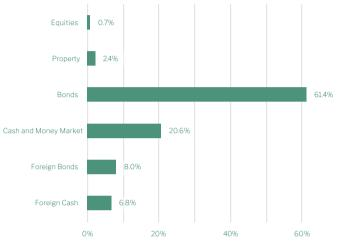
#### Class: B2

Date: As At 30 April 2024

Nedgroup Investments Multi-Manager is a dedicated asset management

division within Nedgroup Investments that consists of a diverse team of investment professionals based in Cape Town and London. We specialise in asset allocation and fund manager research and base our

#### Portfolio structure



# Manager selection


Minimum Disclosure Document

Coronation	Nedgroup Investments	Ninety One
Strategic Income Fund	Flexible Income Fund	Diversified Income Fund
33.3%	33.3%	33.3%

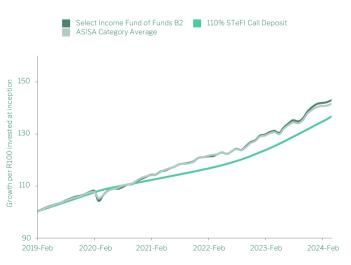
# The Benefits of Investing with us

investment decisions on fundamentally driven research.

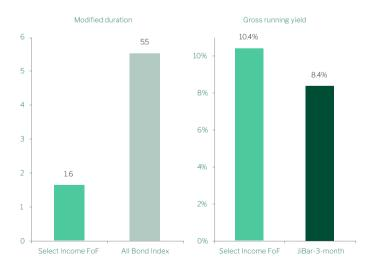
About the fund manager



## Cumulative performance



# Duration and yield



# Nedgroup Investments Select Income Fund of Funds



#### General information

### Investment manager

Nedgroup Investment Advisors (Pty) Ltd is authorised as a Financial Services Provider under the Financial Advisory and Intermediary Services Act (FSP No. 1652).

### Income distributions

Distribution frequency	Quarterly
Latest distribution date	March 2024
Latest distribution	20.25 cpu
Previous 12 months	79.01 cpu

Definitions

Class: B2

- 1) The annualized total return is the average return earned by an investment each year over a given time period. Performance is calculated for the portfolio and individual investment performance may differ as a result of initial fees, the actual investment, the actual investment date, the date of reinvestment and dividend withholding tax. Due to the delayed release of inflation data, relevant benchmarks will lag by one month. Data source: © Morningstar Inc. All rights reserved.
- 2) Total Expense Ratio (TER), expressed as a percentage of the Fund class, relates to expenses incurred in the administration of the Fund class. The annual management fee includes fees charged by the underlying Funds into which the Fund of Funds invests A higher TER does not necessarily imply a poor return, nor does a low TER imply a good return. The current TER may not necessarily be an accurate indication of future TERs. Transaction Costs (TC), expressed as a percentage of the Fund class, relate to the costs incurred in buying and selling the underlying assets of the Fund class. TC are a necessary cost in administering the Fund class and impact Fund class returns. It should not be considered in isolation as returns may be impacted by other factors over time including market returns, the type of Fund, the investment decisions of the investment manager and the TER. The Total Investment Charges expressed as a percentage of the Fund class. Both the TER and TC of the Fund class are calculated on an annualised basis, beginning 2020-10-01 and ending 2023-12-31. Where the Fund class is less than 3 years old, the TER and Transaction Costs cannot be determined accurately because of the Short life span of the Financial Product. Calculations are based on actual data where actual data is not available.

3) The Bond Index referred to under the Risk measures is the FTSE/JSE All Bond Index (ALBI).

Date: As At 30 April 2024

### Disclaimer

Nedgroup Collective Investments (RF) Proprietary Limited is an authorised Collective Investment Scheme Manger and the representative of Nedgroup Investments Funds PLC in terms of the Collective Investment Schemes Control Act 45 of 2002. It is also a member of the Association of Savings & Investment South Africa (ASISA).

The Standard Bank of South Africa Limited is the registered trustee. Contact details: Standard Bank, Po Box 54, Cape Town 8000. Email: Trustee-compliance@standardbank.co.za, Tel: 021 401 2002.

Collective Investments Schemes are generally medium to long term investments. The value of your investment may go down as well as up. Past performance is not necessarily a guide to future performance. Nedgroup Investments does not guarantee the performance of your investment and even if forecasts about the expected future performance are included you will carry the investment and market risk, which includes the possibility of losing capital.

Funds are valued daily at 15:00. Instructions must reach us before 14:00 (12:00 for money market funds) to ensure same day value. Prices are published daily on our website and in selected major newspapers.

Our funds are traded at ruling prices and can engage in borrowing and scrip lending. Some portfolios may hold foreign securities including foreign CIS funds. As a result, the fund may face material risks, which could include, foreign exchange risks, macro-economic risks and potential constraints on liquidity and the repatriation of funds, etc. Nedgroup Investments has the right to close funds to new investors in order to manage it more efficiently.

Certain portfolios in our range derive income primarily from interest-bearing instruments. Details on how the yield is calculated for each of these portfolios can be obtained from our client services team.

Minimum Disclosure Document

A schedule of all fees, charges and maximum financial planner fees is available on request. A fund of funds may only invest in other funds and a feeder fund may only invest in another single fund. Both will have funds that levy their own charges, which could result in a higher fee structure.

#### Nedgroup Investments contact details

- Tel 0860 123 263 (RSA only)
- Tel +27 21 412 2003 (Outside RSA)
- Email clientservices@nedgroupinvestments.co.za

For further information on the fund please visit: www.nedgroupinvestments.com