## Nedgroup Investments XS Accelerated Fund of Funds



# High risk

Medium -High

Date: As At 30 June 2024

#### Appropriate term

Risk profile

Minimum: 5 years

Low risk

Class:B

Risk measures Volatility (5 years) Maximum drawdown (since inception)		<b>Fund</b> 11.9% -28.9%	Equity Index 16.9% -45.4%
Fund return range	Min.	Avg.	Max.
Fund return range	<b>Min.</b> -20.7%	<b>Avg.</b> 9.9%	<b>Max.</b> 36.8%

XSAB

SA Inflation + 6.5%

03 January 2006

R 185 million

South African - Multi Asset - Flexible

Investment objectives

- Steady growth of capital with short-term capital losses.
- We follow a specialist building block approach.
- Tactical asset allocation positions are implemented based on our views.
- We employ a pragmatic approach to manager selection.
- Passive exposure maintained at between 15% and 25%



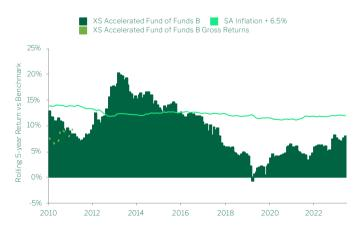
- Multiple asset class portfolio.
- Primarily cash, bonds, equity and listed property, in South Africa and offshore.
- Maximum 100% equity exposure.
- Strategic allocation (neutral position) to equity is 78.5%.
- Offshore exposure limited to 45%.
- Derivative financial instruments are permitted.
- Equity and property investments are volatile by nature and subject to potential capital loss. For credit and income instruments, while unlikely, capital loss may also occur due to an event like the default of an issuer.

Fund related risks

 The portfolio may be subject to currency fluctuations due to its international exposure.

#### Performance profile

### Rolling five year returns



### Periodic performance<sup>1</sup>



Inception date Fund size Regulation 28 compliant

JSE code

Benchmark

ASISA category

Fund information

Fee information	Excl VAT	Incl VAT
Fund management fee Fund expenses Total expense ratio	1.00%	1.15% -0.02% <b>1.13%</b>
Fund transacting costs Total investment charges		0.15%

No

### Nedgroup Investments XS Accelerated Fund of Funds



#### Class:B

ДĬZ

TAX

 $\langle \rangle$ 

About the fund manager

Date: As At 30 June 2024

Nedgroup Investments Multi-Manager is a dedicated asset management

division within Nedgroup Investments that consists of a diverse team of investment professionals based in Cape Town and London. We

specialise in asset allocation and fund manager research and base our

investment decisions on fundamentally driven research.

Robust investment process.

The Benefits of Investing with us

Global and domestic research team.

Quality fund reporting and analysis.

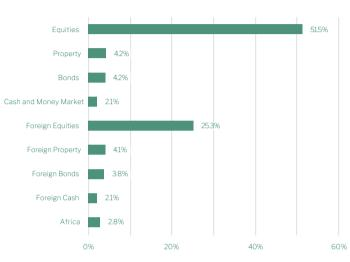
United Nations SDG and ESG/SRI focus.

Been committed to transformation for many years.

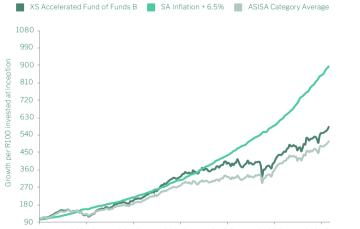
Competitively priced.

#### For Institutional clients only

#### Portfolio structure



#### Cumulative performance



#### 2005-Dec 2008-Dec 2011-Dec 2014-Dec 2017-Dec 2020-Dec 2023-Dec

Minimum Disclosure Document

#### Manager selection

Asset grouping	Manager split		
SA Equity Conoral	Camissa Asset Management	CORONATION TRUST IS EARNED	LAURIUM CAPITAL
SA Equity General		d Taquanta	
SA Equity Small-Mid Cap			
SA Property	<b>M&amp;G</b>	SESFIKILE CAPITAL Clitted Property Investments	
SA Fixed Income		<b>d</b> Taquanta	
Passive Multi-asset	<b>d</b> Taquanta		
Global Equity General	Dodge&Cox <sup>°</sup>	Ninety One	Veritas — Asset Management
Global Equity EM	NS <b>\$</b> Partners <sup>.</sup>		
Global Property	RESOLUTION CAPITAL		
Global Multi-asset	FPA investors first	Pyrford	
Global Fixed Income	Investments	LAURIUM CAPITAL	Palomar Fixed-Income

### Nedgroup Investments XS Accelerated Fund of Funds



Class:B

Date: As At 30 June 2024

For Institutional clients only

General information

#### Investment manager

Nedgroup Investment Advisors (Pty) Ltd is authorised as a Financial Services Provider under the Financial Advisory and Intermediary Services Act (FSP No. 1652).

#### Income distributions

Distribution frequency	Annually	
Latest distribution date	December 2023	
Latest distribution	155.76 cpu	
Previous 12 months	155.76 cpu	

Definitions

- 1) The annualized total return is the average return earned by an investment each year over a given time period. Performance is calculated for the portfolio and individual investment performance may differ as a result of initial fees, the actual investment, the actual investment date, the date of reinvestment and dividend withholding tax. Due to the delayed release of inflation data, relevant benchmarks will lag by one month. Data source: © Morningstar Inc. All rights reserved.
- 2) Total Expense Ratio (TER), expressed as a percentage of the Fund class, relates to expenses incurred in the administration of the Fund class. The annual management fee includes fees charged by the underlying Funds into which the Fund of Funds invests A higher TER does not necessarily imply a poor return, nor does a low TER imply a good return. The current TER may not necessarily be an accurate indication of future TERs. Transaction Costs (TC), expressed as a percentage of the Fund class, relate to the costs incurred in buying and selling the underlying assets of the Fund class. TC are a necessary cost in administering the Fund class and impact Fund class returns. It should not be considered in isolation as returns may be impacted by other factors over time including market returns, the type of Fund, the investment decisions of the Fund class. Both the TER and TC of the Fund class are claulated on an annualised basis, beginning 2021-04-01 and ending 2024-03-31. Where the Fund class is less than 3 years old, the TER and Transaction Costs cannot be determined accurately because of the short life span of the Financial Product. Calculations are based on actual data where actual data is not available.

3) The Equity Index referred to under Risk measure is the FTSE/JSE All Share Index (ALSI).

#### Disclaimer

Nedgroup Collective Investments (RF) Proprietary Limited is an authorised Collective Investment Scheme Manger and the representative of Nedgroup Investments Funds PLC in terms of the Collective Investment Schemes Control Act 45 of 2002. It is also a member of the Association of Savings & Investment South Africa (ASISA).

The Standard Bank of South Africa Limited is the registered trustee. Contact details: Standard Bank, PO Box 54, Cape Town 8000. Email: Trustee-compliance@standardbank.co.za, Tel: 021 401 2002.

Collective Investments Schemes are generally medium to long term investments. The value of your investment may go down as well as up. Past performance is not necessarily a guide to future performance. Nedgroup Investments does not guarantee the performance of your investment and even if forecasts about the expected future performance are included you will carry the investment and market risk, which includes the possibility of losing capital.

Funds are valued daily at 15:00. Instructions must reach us before 14:00 (12:00 for money market funds) to ensure same day value. Prices are published daily on our website and in selected major newspapers.

Our funds are traded at ruling prices and can engage in borrowing and scrip lending. Some portfolios may hold foreign securities including foreign CIS funds. As a result, the fund may face material risks, which could include, foreign exchange risks, macro-economic risks and potential constraints on liquidity and the repatriation of funds, etc. Nedgroup Investments has the right to close funds to new investors in order to manage it more efficiently.

Minimum Disclosure Document

A schedule of all fees, charges and maximum financial planner fees is available on request. A fund of funds may only invest in other funds and a feeder fund may only invest in another single fund. Both will have funds that levy their own charges, which could result in a higher fee structure.

#### Nedgroup Investments contact details

- Tel 0860 123 263 (RSA only)
- **Tel** +27 21 412 2003 (Outside RSA)
- Email clientservices@nedgroupinvestments.co.za

For further information on the fund please visit: www.nedgroupinvestments.com