Nedgroup Investments Select Income Fund of Funds



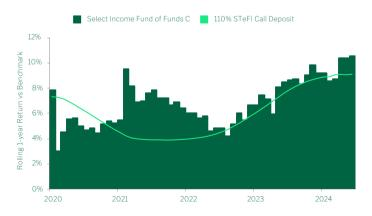


Fund information

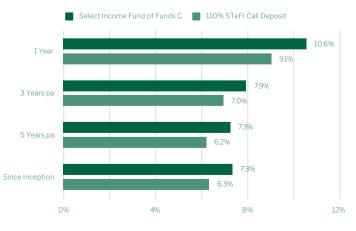
ISIN number JSE code ASISA category Benchmark Inception date Fund size Regulation 28 compliant	ZAE000268397 NISFCC South African - Multi Asset - Income 110% STeFI Call Deposit 01 February 2019 R 1 213 million Yes		
Fee information		Excl VAT	Incl VAT
Fund management fee Fund expenses Total expense ratio Fund transacting costs		0.73%	0.84% 0.06% 0.90% 0.01%
Total investment charges			0.91%

Performance profile

Rolling one year returns



Periodic performance¹



Nedgroup Investments Select Income Fund of Funds

Portfolio structure

Equities

Property

Bonds

Cash and Money Market

Foreign Bonds

Foreign Cash

0.7%

2.3%

3.2%



Class: C

Date: As At 31 July 2024

Nedgroup Investments Multi-Manager is a dedicated asset management

division within Nedgroup Investments that consists of a diverse team of investment professionals based in Cape Town and London. We

specialise in asset allocation and fund manager research and base our

40%

Manager selection

66.5%

60%


Minimum Disclosure Document



The Benefits of Investing with us

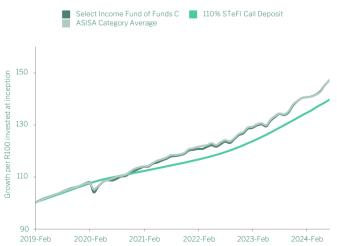
investment decisions on fundamentally driven research.

About the fund manager



Cumulative performance

0%

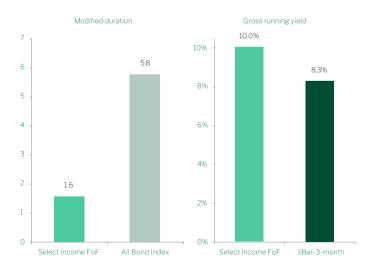


17.2%

20%

10.2%

Duration and yield



Nedgroup Investments Select Income Fund of Funds



Minimum Disclosure Document

General information

Investment manager

Nedgroup Investment Advisors (Pty) Ltd is authorised as a Financial Services Provider under the Financial Advisory and Intermediary Services Act (FSP No. 1652).

Income distributions

Distribution frequency	Quarterly
Latest distribution date	June 2024
Latest distribution	17.87 cpu
Previous 12 months	76.96 cpu

Definitions

Class: C

1) The annualized total return is the average return earned by an investment each year over a given time period. Performance is calculated for the portfolio and individual investment performance may differ as a result of initial fees, the actual investment, the actual investment date, the date of reinvestment and dividend withholding tax. Due to the delayed release of inflation data, relevant benchmarks will lag by one month. Data source: © Morningstar Inc. All rights reserved.

2) Total Expense Ratio (TER), expressed as a percentage of the Fund class, relates to expenses incurred in the administration of the Fund class. The annual management fee includes fees charged by the underlying Funds into which the Fund of Funds invests A higher TER does not necessarily imply a poor return, nor does a low TER imply a good return. The current TER may not necessarily be an accurate indication of future TERs. Transaction Costs (TC), expressed as a percentage of the Fund class, relate to the costs incurred in buying and selling the underlying assets of the Fund class. TC are a necessary cost in administering the Fund class and impact Fund class returns. It should not be considered in isolation as returns may be impacted by other factors over time including market returns, the type of Fund, the investment decisions of the Fund class. Both the TER and TC of the Fund class are claulated on an annualised basis, beginning 2021-04-01 and ending 2024-03-31. Where the Fund class is less than 3 years old, the TER and Transaction Costs cannot be determined accurately because of the Financial Product. Calculations are based on actual data is not available.

3) The Bond Index referred to under the Risk measures is the FTSE/JSE All Bond Index (ALBI).

Date: As At 31 July 2024

Disclaimer

Nedgroup Collective Investments (RF) Proprietary Limited is an authorised Collective Investment Scheme Manger and the representative of Nedgroup Investments Funds PLC in terms of the Collective Investment Schemes Control Act 45 of 2002. It is also a member of the Association of Savings & Investment South Africa (ASISA).

The Standard Bank of South Africa Limited is the registered trustee. Contact details: Standard Bank, Po Box 54, Cape Town 8000. Email: Trustee-compliance@standardbank.co.za, Tel: 021 401 2002.

Collective Investments Schemes are generally medium to long term investments. The value of your investment may go down as well as up. Past performance is not necessarily a guide to future performance. Nedgroup Investments does not guarantee the performance of your investment and even if forecasts about the expected future performance are included you will carry the investment and market risk, which includes the possibility of losing capital.

Funds are valued daily at 15:00. Instructions must reach us before 14:00 (12:00 for money market funds) to ensure same day value. Prices are published daily on our website and in selected major newspapers.

Our funds are traded at ruling prices and can engage in borrowing and scrip lending. Some portfolios may hold foreign securities including foreign CIS funds. As a result, the fund may face material risks, which could include, foreign exchange risks, macro-economic risks and potential constraints on liquidity and the repatriation of funds, etc. Nedgroup Investments has the right to close funds to new investors in order to manage it more efficiently.

Certain portfolios in our range derive income primarily from interest-bearing instruments. Details on how the yield is calculated for each of these portfolios can be obtained from our client services team.

A schedule of all fees, charges and maximum financial planner fees is available on request. A fund of funds may only invest in other funds and a feeder fund may only invest in another single fund. Both will have funds that levy their own charges, which could result in a higher fee structure.

Nedgroup Investments contact details

- Tel 0860 123 263 (RSA only)
- Tel +27 21 412 2003 (Outside RSA)
- Email clientservices@nedgroupinvestments.co.za

For further information on the fund please visit: www.nedgroupinvestments.com