Nedgroup Investments Global Emerging Markets Equity Feeder Fund NEDgroup Late: As At 31 August 2024 For Institutional clients only Minimum Disclosure Document

Portfolio attributes

Low risk High risk

Appropriate term

Risk profile

Minimum: 7 years

Risk measures Volatility (5 years) Maximum drawdown (since inception)		Fund	Equity Index
		18.9% -31.0%	16.8% -35.2%
Fund return range	Min. -21.6%	Avg.	Max. 37.8%

Investment objectives

 The fund aims to achieve long term capital growth by investing in a diversified selection of global emerging market equities while being highly focused on capital preservation.

Investment policy

- The fund may invest solely in a single portfolio of a collective investment scheme operating outside South Africa or assets in liquid form.
- Currently the single portfolio is the Nedgroup Investments Global Emerging Markets Equity Fund.
- At least 80% of fund assets shall be invested outside South Africa.

Fund related risks

- The portfolio holdings are based in US dollars and the fund price will be subject to fluctuations in the USD to ZAR exchange rate.
- Equity and property investments are volatile by nature and subject to potential capital loss.
- Emerging market equity investments are more volatile by nature and subject to additional capital risk.

Fund information

Fund transacting costs

Total investment charges

ISIN number JSE code ASISA category Benchmark Inception date Fund size Regulation 28 compliant	ZAE000272431 NGEMB2 Global - Equity - General MSCI Emerging Markets Index 26 April 2019 R 1 263 million No		
Fee information	Excl VAT	Incl VAT	
Fund management fee Fund expenses Total expense ratio	1.10%	1.10% 0.21% 1.31%	

0.16%

1.47%

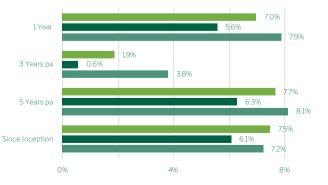
Performance profile

Rolling seven year returns

Important Note: Historic rolling performance data will be available when the period since this fund class was launched is greater than the appropriate term.

Periodic performance¹

Global Emerging Markets Equity Feeder Fund B2 Gross returns Global Emerging Markets Equity Feeder Fund B2 MSCI Emerging Markets Index



Nedgroup Investments Global Emerging Markets Equity Feeder Fund



Class: B2

About the fund manager

Equity Fund since inception in 2019.

Investment philosophy

market conditions.

NS Partners is an independent investment management firm

specializing in actively managed global, developed and emerging equity

market portfolios. NS Partners have built a long-term, proven track

record in emerging market equity investing since 1996, consistently

unique approach combines stock selection with a top-down country

applying their investment approach with a stable dedicated team. Their

allocation view. NS Partners has managed the Global Emerging Markets

Country selection is a critical component of the investment

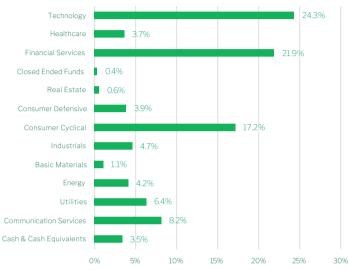
process due to volatile currencies, politics and governance.

Focused on preserving capital during difficult and volatile

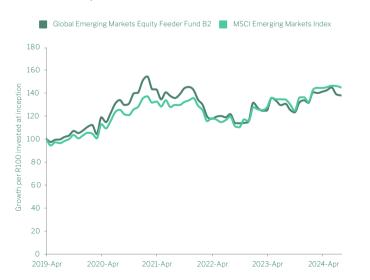
Date: As At 31 August 2024

For Institutional clients only



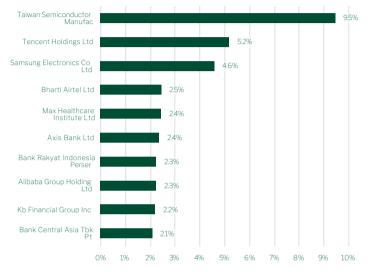


Cumulative performance

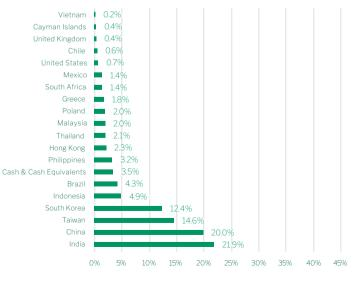


Minimum Disclosure Document





Country allocation



Changes in liquidity impact asset markets and economies, so continuous research and analysis is key.

Stock selection targets companies that outperform their cost of capital.

Peer review is important to test conviction consistently and to ensure capital discipline.

Nedgroup Investments Global Emerging Markets Equity Feeder Fund



Class: B2 Date: As At 31 August 2024 For Institutional clients only

General information

Investment manager

NS Partners Ltd is authorised and regulated by the UK Financial Conduct Authority.

Income distributions

Distribution frequencyAnnuLatest distribution dateDecaLatest distribution4.92Previous 12 months4.92

Annually December 2023 4.92 cpu 4.92 cpu

Definitions

- 1) The annualized total return is the average return earned by an investment each year over a given time period. Performance is calculated for the portfolio and individual investment performance may differ as a result of initial fees, the actual investment, the actual investment date, the date of reinvestment and dividend withholding tax. Due to the delayed release of inflation data, relevant benchmarks will lag by one month. Data source: © Morningstar Inc. All rights reserved.
- 2) Total Expense Ratio (TER), expressed as a percentage of the Fund class, relates to expenses incurred in the administration of the Fund class. The annual management fee includes fees charged by the offshore Fund into which the Feeder Fund invests. A higher TER does not necessarily imply a poor return, nor does a low TER imply a good return. The current TER may not necessarily be an accurate indication of future TERs. Transaction Costs (TC), expressed as a percentage of the Fund class, relate to the costs incurred in buying and selling the underlying assets of the Fund class. TC are a necessary cost in administering the Fund class and impact Fund class returns. It should not be considered in isolation as returns may be impacted by other factors over time including market returns, the type of Fund, the investment decisions of the Fund class are calculated on an annualised basis, beginning 2021-07-01 and ending 2024-06-30. Where the Fund class is less than 3 years old, the TER and Transaction Costs cannot be determined accurately because of the Short life span of the Financial Product. Calculations are based on actual data is not available.

3) The Equity Index referred to under Risk measure is the FTSE/JSE All Share Index (ALSI).

Disclaimer

Nedgroup Collective Investments (RF) Proprietary Limited is an authorised Collective Investment Scheme Manger and the representative of Nedgroup Investments Funds PLC in terms of the Collective Investment Schemes Control Act 45 of 2002. It is also a member of the Association of Savings & Investment South Africa (ASISA).

The Standard Bank of South Africa Limited is the registered trustee. Contact details: Standard Bank, PO Box 54, Cape Town 8000. Email: Trustee-compliance@standardbank.co.za, Tel: 021 401 2002.

Collective Investments Schemes are generally medium to long term investments. The value of your investment may go down as well as up. Past performance is not necessarily a guide to future performance. Nedgroup Investments does not guarantee the performance of your investment and even if forecasts about the expected future performance are included you will carry the investment and market risk, which includes the possibility of losing capital.

Funds are valued daily at 15:00. Instructions must reach us before 14:00 (12:00 for money market funds) to ensure same day value. Prices are published daily on our website and in selected major newspapers.

Our funds are traded at ruling prices and can engage in borrowing and scrip lending. Some portfolios may hold foreign securities including foreign CIS funds. As a result, the fund may face material risks, which could include, foreign exchange risks, macro-economic risks and potential constraints on liquidity and the repatriation of funds, etc. Nedgroup Investments has the right to close funds to new investors in order to manage it more efficiently.

Minimum Disclosure Document

A schedule of all fees, charges and maximum financial planner fees is available on request. A fund of funds may only invest in other funds and a feeder fund may only invest in another single fund. Both will have funds that levy their own charges, which could result in a higher fee structure.

Nedgroup Investments contact details

- Tel 0800 123 263 (RSA only)
- Tel +27 21 412 2003 (Outside RSA)
- Email clientservices@nedgroupinvestments.co.za

For further information on the fund please visit: www.nedgroupinvestments.com