Nedgroup Investments XS Diversified Fund of Funds

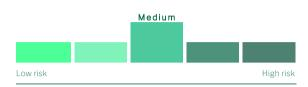


Class: B1 Date: As At 31 January 2025

For Institutional clients only

Minimum Disclosure Document

Risk profile



Appropriate term

Minimum: 5 years

| Risk measures | | Fund | Equity Index | |
|--|-----------------------|-----------------|-----------------|--|
| Volatility (5 years) Maximum drawdown (since inception) | | 10.7% -25.7% | 16.8% -35.2% | |
| Fund return range 1 year return range | Min. -15.0% | Avg. 8.2% | Max. | |
| | | | | |

Portfolio attributes



Investment objectives

- Steady growth of capital with short-term capital losses.
- We follow a specialist building block approach.
- Tactical asset allocation positions are implemented based on our views.
- We employ a pragmatic approach to manager selection.
- Passive exposure maintained at between 15% and 25%



Investment policy

- Multiple asset class portfolio.
- Primarily cash, bonds, equity and listed property, in South Africa and offshore.
- Maximum 75% equity exposure.
- Strategic allocation (neutral position) to equity is 70%.
- Offshore exposure limited to 45%.
- Derivative financial instruments are permitted.



Fund related risks

- Equity and property investments are volatile by nature and subject to potential capital loss. For credit and income instruments, while unlikely, capital loss may also occur due to an event like the default of an issuer.
- The portfolio may be subject to currency fluctuations due to its international exposure.

Fund information

5 year return range (pa)

ISIN number ZAE000171021

JSE code NEXS

ASISA category

South African - Multi Asset - High
Equity

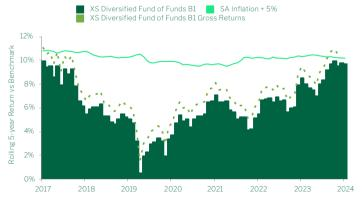
Benchmark SA Inflation + 5% Inception date 02 January 2013
Fund size R 3 245 million

Regulation 28 compliant Yes

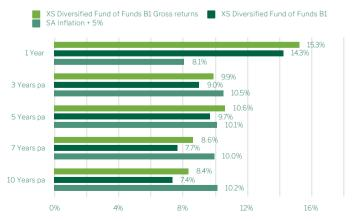
| Fee information | Excl VAT | Incl VAT |
|--------------------------------------|----------|----------------|
| Fund management fee Fund expenses | 0.70% | 0.81% 0.07% |
| Total expense ratio | | 0.88% |
| Fund transacting costs | | 0.14% |
| Total investment charges | | 1.02% |

Performance profile

Rolling five year returns



Periodic performance¹



Nedgroup Investments XS Diversified Fund of Funds



Class: B1

Date: As At 31 January 2025

About the fund manager

Nedgroup Investments Multi-Manager is a dedicated asset management division within Nedgroup Investments that consists of a diverse team of investment professionals based in Cape Town and London. We specialise in asset allocation and fund manager research and base our investment decisions on fundamentally driven research.

► The Benefits of Investing with us

Robu

Robust investment process.



Global and domestic research team.



Quality fund reporting and analysis.



Competitively priced.



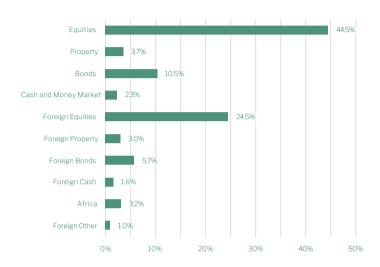
United Nations SDG and ESG/SRI focus.



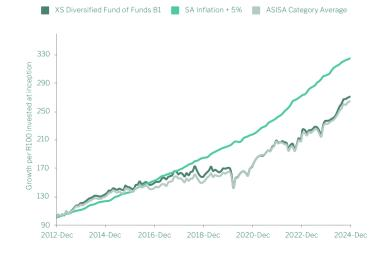
Been committed to transformation for many years.

For Institutional clients only

Portfolio structure



Cumulative performance



Minimum Disclosure Document

Manager selection

| Asset grouping | Manager split | | |
|-------------------------|-----------------------------|-------------------------------|----------------------------------|
| SA Equity General | Camissa Asset Management | CORONATION TRUST IS EARNED | LAURIUM CAPITAL |
| | MATRIX SUND MANAGERS | Taquanta | |
| SA Equity Small-Mid Cap | ABAX | | |
| SA Property | M&G Investments | SESFIKILE CAPITAL | |
| SA Fixed Income | ABAX investments | Taquanta | |
| Passive Multi-asset | Taquanta | | |
| Global Equity General | Dodge & Cox° | Ninety One | Veritas — Asset Management |
| Global Equity EM | NS \$ Partners* | | |
| Global Property | RESOLUTION CAPITAL | | |
| Global Multi-asset | FPA investors first | Pyrford | |
| Global Fixed Income | M&G Investments | LAURIUM CAPITAL | Palomar Fixed-Income |
| Foreign Other | M&G | | |

Nedgroup Investments XS Diversified Fund of Funds



Class: B1 Date: As At 31 January 2025 For Institutional clients only Minimum Disclosure Document

General information

Investment manager

Nedgroup Investment Advisors (Pty) Ltd is authorised as a Financial Services Provider under the Financial Advisory and Intermediary Services Act (FSP No. 1652).

Income distributions

Distribution frequencySemi-annuallyLatest distribution dateDecember 2024Latest distribution51.09 cpuPrevious 12 months125.46 cpu

Definitions

- 1) The annualized total return is the average return earned by an investment each year over a given time period. Performance is calculated for the portfolio and individual investment performance may differ as a result of initial fees, the actual investment, the actual investment date, the date of reinvestment and dividend withholding tax. Due to the delayed release of inflation data, relevant benchmarks will lag by one month. Data source: © Morningstar Inc. All rights reserved.
- 2) Total Expense Ratio (TER), expressed as a percentage of the Fund class, relates to expenses incurred in the administration of the Fund class. The annual management fee includes fees charged by the underlying Funds into which the Fund of Funds invests A higher TER does not necessarily imply a poor return, nor does a low TER imply a good return. The current TER may not necessarily be an accurate indication of future TERs. Transaction Costs (TC), expressed as a percentage of the Fund class, relate to the costs incurred in buying and selling the underlying assets of the Fund class. TC are a necessary cost in administering the Fund class returns. It should not be considered in isolation as returns may be impacted by other factors over time including market returns, the type of Fund, the investment decisions of the investment decisions of the investment manager and the TER. The Total Investment Charges expressed as a percentage of the Fund class. Both the TER and TC of the Fund class are calculated on an annualised basis, beginning 2021-10-01 and ending 2024-09-30. Where the Fund class is less than 3 years old, the TER and Transaction Costs cannot be determined accurately because of the Short life span of the Financial Product. Calculations are based on actual data where possible and best estimates where actual data is not available.
- 3) The Equity Index referred to under Risk measure is the FTSE/JSE All Share Index (ALSI).

Disclaimer

Nedgroup Collective Investments (RF) Proprietary Limited is an authorised Collective Investment Scheme Manger and the representative of Nedgroup Investments Funds PLC in terms of the Collective Investment Schemes Control Act 45 of 2002. It is also a member of the Association of Savings & Investment South Africa (ASISA).

The Standard Bank of South Africa Limited is the registered trustee. Contact details: Standard Bank, PO Box 54, Cape Town 8000. Email: Trustee-compliance@standardbank.co.za, Tel: 021 401 2002.

Collective Investments Schemes are generally medium to long term investments. The value of your investment may go down as well as up. Past performance is not necessarily a guide to future performance. Nedgroup Investments does not guarantee the performance of your investment and even if forecasts about the expected future performance are included you will carry the investment and market risk, which includes the possibility of losing capital.

Funds are valued daily at 15:00. Instructions must reach us before 14:00 (12:00 for money market funds) to ensure same day value. Prices are published daily on our website and in selected major newspapers.

Our funds are traded at ruling prices and can engage in borrowing and scrip lending. Some portfolios may hold foreign securities including foreign CIS funds. As a result, the fund may face material risks, which could include, foreign exchange risks, macro-economic risks and potential constraints on liquidity and the repatriation of funds, etc. Nedgroup Investments has the right to close funds to new investors in order to manage it more efficiently.

A schedule of all fees, charges and maximum financial planner fees is available on request. A fund of funds may only invest in other funds and a feeder fund may only invest in another single fund. Both will have funds that levy their own charges, which could result in a higher fee structure.

Nedgroup Investments contact details

Tel 0800 123 263 (RSA only)
Tel +27 21 412 2003 (Outside RSA)

Email clientservices@nedgroupinvestments.co.za

For further information on the fund please visit: www.nedgroupinvestments.com