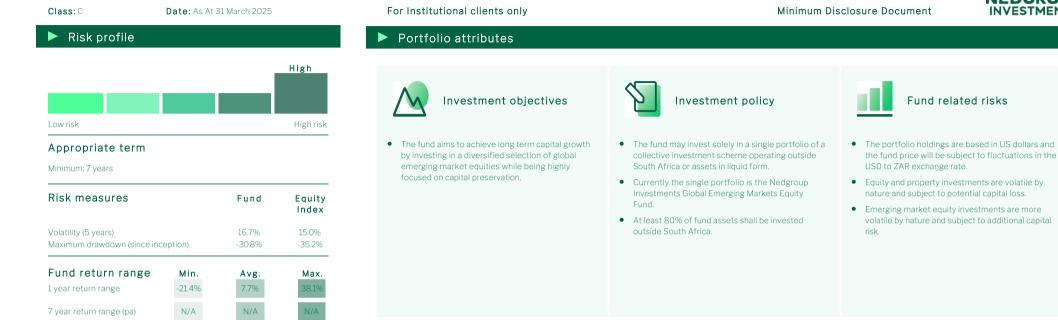
# Nedgroup Investments Global Emerging Markets Equity Feeder Fund





#### Fund information

ISIN number JSE code ASISA category Benchmark Inception date Fund size Regulation 28 compliant	ZAE000272449 NGEMEC Global - Equity - General MSCI Emerging Markets Index 26 April 2019 R 1.4 billion No	
Fee information	ExcI VAT	Incl VAT
Fund management fee Fund expenses <b>Total expense ratio</b> Fund transacting costs	0.85%	0.85% 0.22% <b>1.07%</b> 0.18%

## Fund transacting costs0.18%Total investment charges1.25%

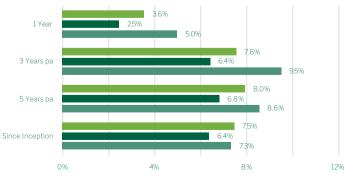
#### Performance profile

#### Rolling seven year returns

**Important Note:** Historic rolling performance data will be available when the period since this fund class was launched is greater than the appropriate term.

#### Periodic performance<sup>1</sup>

#### Global Emerging Markets Equity Feeder Fund C Gross returns Global Emerging Markets Equity Feeder Fund C MSCI Emerging Markets Index



## Nedgroup Investments Global Emerging Markets Equity Feeder Fund



#### Class: C

About the fund manager

Equity Fund since inception in 2019.

Investment philosophy

market conditions.

NS Partners is an independent investment management firm

specializing in actively managed global, developed and emerging equity

market portfolios. NS Partners have built a long-term, proven track

record in emerging market equity investing since 1996, consistently

unique approach combines stock selection with a top-down country

applying their investment approach with a stable dedicated team. Their

allocation view. NS Partners has managed the Global Emerging Markets

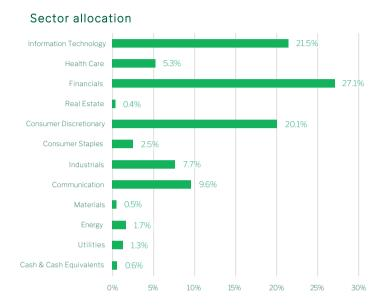
Country selection is a critical component of the investment

process due to volatile currencies, politics and governance.

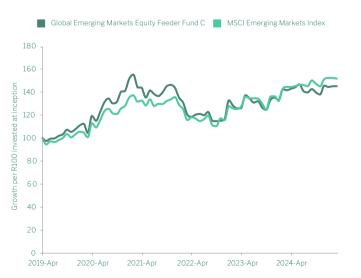
Focused on preserving capital during difficult and volatile

Date: As At 31 March 2025

#### For Institutional clients only

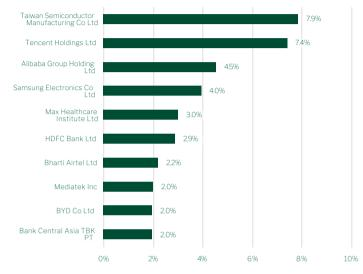


#### Cumulative performance

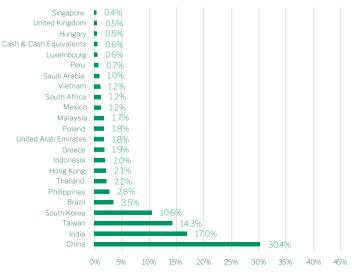


#### Minimum Disclosure Document

#### Top 10 holdings



#### Country allocation



### Changes in liquidity impact asset markets and economies, so continuous research and analysis is key.

Stock selection targets companies that outperform their cost of capital.

Peer review is important to test conviction consistently and to ensure capital discipline.

### Nedgroup Investments Global Emerging Markets Equity Feeder Fund



Class: C

Date: As At 31 March 2025

For Institutional clients only

General information

#### Investment manager

NS Partners Ltd is authorised and regulated by the UK Financial Conduct Authority.

#### Income distributions

Distribution frequency Latest distribution date Latest distribution Previous 12 months Annually December 2024 9.09 cpu 9.09 cpu

Minimum Disclosure Document

#### Definitions

- 1) The annualized total return is the average return earned by an investment each year over a given time period. Performance is calculated for the portfolio and individual investment performance may differ as a result of initial fees, the actual investment, the actual investment date, the date of reinvestment and dividend withholding tax. Due to the delayed release of inflation data, relevant benchmarks will lag by one month. Data source: © Morningstar Inc. All rights reserved.
- 2) Total Expense Ratio (TER), expressed as a percentage of the Fund class, relates to expenses incurred in the administration of the Fund class. The annual management fee includes fees charged by the offshore Fund into which the Feeder Fund invests. A higher TER does not necessarily imply a poor return, nor does a low TER imply a good return. The current TER may not necessarily be an accurate indication of future TERs. Transaction Costs (TC), expressed as a percentage of the Fund class, relate to the costs incurred in buying and selling the underlying assets of the Fund class. TC are a necessary cost in administering the Fund class and impact Fund class returns. It should not be considered in isolation as returns may be impacted by other factors over time including market returns, the type of Fund, the investment decisions of the Fund class. Both the TER and TC of the Fund class are calculated on an annualised basis, beginning 2022-01-01 and ending 2024-12-31. Where the Fund class is less than 3 years old, the TER and Transaction Costs cannot be determined accurately because of the Financial Product. Calculations are based on actual data is not available.

3) The Equity Index referred to under Risk measure is the FTSE/JSE All Share Index (ALSI).

#### Disclaimer

Nedgroup Collective Investments (RF) Proprietary Limited is an authorised Collective Investment Scheme Manger and the representative of Nedgroup Investments Funds PLC in terms of the Collective Investment Schemes Control Act 45 of 2002. It is also a member of the Association of Savings & Investment South Africa (ASISA).

The Standard Bank of South Africa Limited is the registered trustee. Contact details: Standard Bank, PO Box 54, Cape Town 8000. Email: Trustee-compliance@standardbank.co.za, Tel: 021 401 2002.

Collective Investments Schemes are generally medium to long term investments. The value of your investment may go down as well as up. Past performance is not necessarily a guide to future performance. Nedgroup Investments does not guarantee the performance of your investment and even if forecasts about the expected future performance are included you will carry the investment and market risk, which includes the possibility of losing capital.

Funds are valued daily at 15:00. Instructions must reach us before 14:00 (12:00 for money market funds) to ensure same day value. Prices are published daily on our website and in selected major newspapers.

Our funds are traded at ruling prices and can engage in borrowing and scrip lending. Some portfolios may hold foreign securities including foreign CIS funds. As a result, the fund may face material risks, which could include, foreign exchange risks, macro-economic risks and potential constraints on liquidity and the repatriation of funds, etc. Nedgroup Investments has the right to close funds to new investors in order to manage it more efficiently.

A schedule of all fees, charges and maximum financial planner fees is available on request. A fund of funds may only invest in other funds and a feeder fund may only invest in another single fund. Both will have funds that levy their own charges, which could result in a higher fee structure.

#### Nedgroup Investments contact details

- Tel 0800 123 263 (RSA only)
- Tel +27 21 412 2003 (Outside RSA)
- Email clientservices@nedgroupinvestments.co.za

For further information on the fund please visit: www.nedgroupinvestments.com