# Nedgroup Investments Private Wealth Diversified Growth Fund



Portfolio attributes Risk profile Medium -High Investment objectives Investment policy Fund related risks Low risk High risk • The portfolio seeks to balance real capital growth Our portfolios contain a foundation of quality • Equity and property investments are volatile by and income objectives through a blended assets. nature and subject to potential capital loss. Appropriate term allocation to risk assets and income yielding assets. These are complemented by satellite investments • Fixed income instruments, including corporate and Minimum: 5 years • Diversification across asset classes helps reduce that together aim to achieve defined, riskgovernment bonds, may experience capital loss in risk and volatility relative to a general equity managed investment outcomes for our clients. the event an issuer defaults on their interest or portfolio. principal payments. • Equity exposure is limited to a maximum of 75% **Risk measures** Fund Equity • The fund is suitable for investors who require which helps reduce risk and volatility. • The portfolio may be subject to currency Index specific exposure to both local and offshore fluctuations due to its international exposure. • The fund may also include international exposure assets, in a balanced manner, as part of their overall on a limited and select basis and may also invest in Volatility (5 years) 8.2% 13.9% investment strategy. participatory interests in portfolios of collective -27.1% -45.4% Maximum drawdown (since inception) investment schemes. Fund return range Min. Avg. Max. 1 year return range -20.5% Performance profile 5 year return range (pa) -0.3%

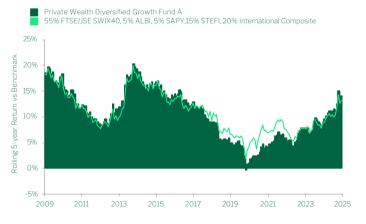
### Fund information

Class: A

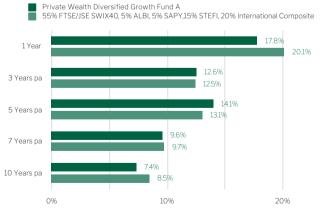
ISIN number JSE code ASISA category Benchmark	ZAE000051264 BGOF South African - Multi Asset - High Equity 55% FTSE/JSE SWIX40, 5% ALBI, 5% SAPY,15% STEFI, 20% International Composite 01 May 2004 R 225 million	
Inception date Fund size		
Regulation 28 compliant	Yes	
Fee information	Excl VAT	Incl VAT
Fund management fee	0.95%	1.09%
Fund expenses		0.37%
Total expense ratio		1.46%
Fund transacting costs		0.08%
Total investment charges		1.54%

Date: As At 31 May 2025

#### Rolling five year returns



### Periodic performance<sup>1</sup>



#### Minimum Disclosure Document

## Nedgroup Investments Private Wealth Diversified Growth Fund



6%

#### Class: A

#### Date: As At 31 May 2025

#### About the fund manager

Nedbank Private Wealth is predominantly focused on managing South African portfolios. They have a robust, proven investment process with a market-leading track record dating back to 2004. The cornerstones of their investment process are based on valuation, the assessment of quality and taking a long-term view. The team builds concentrated, but diversified portfolios that aim to deliver superior returns over three-toseven-year periods.

### Investment philosophy

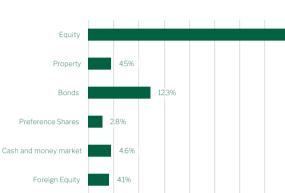
Nedbank Private Wealth's investment philosophy is defined as: long-term, well considered.

The process is built on making an assessment of the quality of an investment and paying a fair price by being valuation focused.

They have the patience and discipline to give an investment sufficient time to compound value over the investment horizon.

Nedbank Private Wealth focuses on evaluating earnings growth, dividend growth and the potential change in valuation rating of a business.

They also have a strong focus on risk management, which is managed by position size and ensuring appropriate diversification.



10%

#### Portfolio structure



Minimum Disclosure Document

#### Cumulative performance

0%

0.6%

Foreign Cash

CIS

Private Wealth Diversified Growth Fund A 55% FTSE/JSE SWIX40, 5% ALBI, 5% SAPY,15% STEFI, 20% International Composite ASISA Category Average

20%

251%

30%

40%



## Nedgroup Investments Private Wealth Diversified Growth Fund



Class: A Date: As At 31 May 2025

## General information

#### Investment manager

Nedgroup Private Wealth (Pty) Lis authorised as a Financial Services Provider under the Financial Advisory and Intermediary Services Act (FSP No. 828).

#### Income distributions

Distribution frequency Latest distribution date Latest distribution Previous 12 months Semi-annually December 2024 99.08 cpu 198.46 cpu

#### Definitions

- 1) The annualized total return is the average return earned by an investment each year over a given time period. Performance is calculated for the portfolio and individual investment performance may differ as a result of initial fees, the actual investment, the actual investment date, the date of reinvestment and dividend withholding tax. Due to the delayed release of inflation data, relevant benchmarks will lag by one month. Data source: © Morningstar Inc. All rights reserved.
- 2) Total Expense Ratio (TER), expressed as a percentage of the Fund class, relates to expenses incurred in the administration of the Fund class. A higher TER does not necessarily imply a poor return, nor does a low TER imply a good return. The current TER may not necessarily be an accurate indication of future TERs. Transaction Costs (TC), expressed as a percentage of the Fund class, relate to the costs incurred in buying and selling the underlying assets of the Fund class. TC are a necessary cost in administering the Fund class and impact Fund class returns. It should not be considered in isolation as returns may be impacted by other factors over time including market returns, the type of Fund, the investment decisions of the investment costs of the Fund class. Both the TER and TC of the Fund class is less than 3 years old, the TER and Transaction Costs cannot be determined accurately because of the short life span of the Financial Product. Calculations are based on actual data where possible and best estimates where actual data is not available.

3) The Equity Index referred to under Risk measure is the FTSE/JSE All Share Index (ALSI).

#### Disclaimer

Nedgroup Collective Investments (RF) Proprietary Limited is an authorised Collective Investment Scheme Manger and the representative of Nedgroup Investments Funds PLC in terms of the Collective Investment Schemes Control Act 45 of 2002. It is also a member of the Association of Savings & Investment South Africa (ASISA).

The Standard Bank of South Africa Limited is the registered trustee. Contact details: Standard Bank, PO Box 54, Cape Town 8000. Email: Trustee-compliance@standardbank.co.za, Tel: 021 401 2002.

Collective Investments Schemes are generally medium to long term investments. The value of your investment may go down as well as up. Past performance is not necessarily a guide to future performance. Nedgroup Investments does not guarantee the performance of your investment and even if forecasts about the expected future performance are included you will carry the investment and market risk, which includes the possibility of losing capital.

Funds are valued daily at 15:00. Instructions must reach us before 14:00 (12:00 for money market funds) to ensure same day value. Prices are published daily on our website and in selected major newspapers. Our funds are traded at ruling prices and can engage in borrowing and scrip lending. Some portfolios may hold foreign securities including foreign CIS funds. As a result, the fund may face material risks, which could include, foreign exchange risks, macro-economic risks and potential constraints on liquidity and the repatriation of funds, etc. Nedgroup Investments has the right to close funds to new investors in order to manage it more efficiently.

Minimum Disclosure Document

A schedule of all fees, charges and maximum financial planner fees is available on request.

#### Nedgroup Investments contact details



Email contact@nedbankprivatewealth.co.za

For further information on the fund please visit: www.nedgroupinvestments.com