Nedgroup Investments Bravata Worldwide Flexible Fund



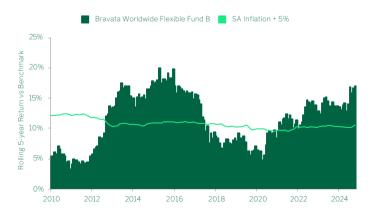


Fund information

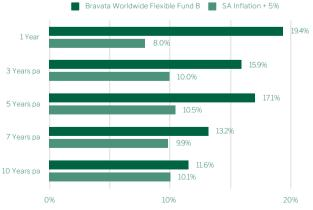
ISIN number JSE code ASISA category Benchmark Inception date Fund size Regulation 28 compliant	ZAE000069704 NBCB Worldwide - Multi Asset - F SA Inflation + 5% 03 October 2005 R 2.5 billion No	Flexible
Fee information	Excl VAT	Incl VAT
Fund management fee Fund expenses Total expense ratio Fund transacting costs Total investment charge	1.75% es	2.01% 0.09% 2.10% 0.07% 2.17%

Performance profile

Rolling five year returns



Periodic performance¹



Nedgroup Investments Bravata Worldwide Flexible Fund



Dat

Aylett & Co. is an owner managed company established in 2005. A

an objective to manage portfolios in a rational, well informed and independent manner. They seek to buy great businesses that are well

concentrated stable team of experienced investment professionals has

managed and trading at attractive valuations. The team invest alongside their investors in managed unit trusts, ensuring a high alignment of

interests. Aylett has managed the Bravata Fund since its inception in

About the fund manager

Investment philosophy

overtime.

Class:B

2005

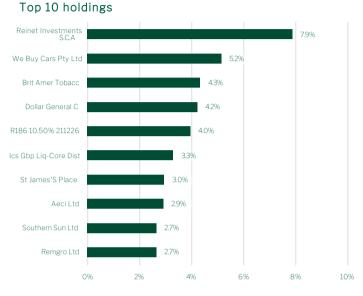
Date: As At 30 June 2025

Portfolio structure

34.3% Property 0.8% Bonds 4.89 Preference Shares 0.3% Cash and money market 6.1% 46.1% Foreign Equity Foreign Cash 0% 10% 20% 30% 40% 50%

101.11

Minimum Disclosure Document



Focus on selecting good businesses first, with attention to sustainable cash flow generation.

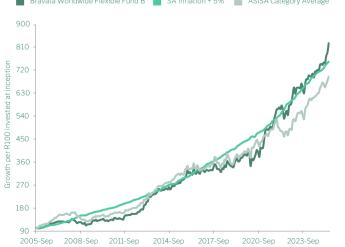
Aylett believe that financial markets are inefficient and

mispricing of securities can be identified and exploited

Target companies trading at a price below assessed intrinsic value to enhance the probability of investment success.

Decisions are implemented upon conviction of the portfolio management team.

Cumulative performance



Bravata Worldwide Flexible Fund B SA Inflation + 5% ASISA Category Average

Nedgroup Investments Bravata Worldwide Flexible Fund



Class:B

Date: As At 30 June 2025

Minimum Disclosure Document

General information

Investment manager

Aylett & Co. (Pty) Ltd is authorised as a Financial Services Provider under the Financial Advisory and Intermediary Services Act (FSP No. 20513).

Income distributions

Distribution frequency	Annually
Latest distribution date	December 2024
Latest distribution	11.42 cpu
Previous 12 months	11.42 cpu

Definitions

- 1) The annualized total return is the average return earned by an investment each year over a given time period. Performance is calculated for the portfolio and individual investment performance may differ as a result of initial fees, the actual investment, the actual investment date, the date of reinvestment and dividend withholding tax. Due to the delayed release of inflation data, relevant benchmarks will lag by one month. Data source: © Morningstar Inc. All rights reserved.
- 2) Total Expense Ratio (TER), expressed as a percentage of the Fund class, relates to expenses incurred in the administration of the Fund class. A higher TER does not necessarily imply a poor return, nor does a low TER imply a good return. The current TER may not necessarily be an accurate indication of future TERs. Transaction Costs (TC), expressed as a percentage of the Fund class, relate to the costs incurred in buying and selling the underlying assets of the Fund class. TC are a necessary cost in administering the Fund class and impact Fund class returns. It should not be considered in isolation as returns may be impacted by other factors over time including market returns, the type of Fund, the investment decisions of the investment costs of the Fund class. Both the TER and TC of the Fund class, beginning 2022-04-01 and ending 2025-03-31. Where the Fund class is less than 3 years old, the TER and Transaction Costs cannot be determined accurately because of the short life span of the Financial Product. Calculations are based on actual data where possible and best estimates where actual data is not available.

3) The Equity Index referred to under Risk measure is the FTSE/JSE All Share Index (ALSI).

Disclaimer

Nedgroup Collective Investments (RF) Proprietary Limited is an authorised Collective Investment Scheme Manger and the representative of Nedgroup Investments Funds PLC in terms of the Collective Investment Schemes Control Act 45 of 2002. It is also a member of the Association of Savings & Investment South Africa (ASISA).

The Standard Bank of South Africa Limited is the registered trustee. Contact details: Standard Bank, PO Box 54, Cape Town 8000. Email: Trustee-compliance@standardbank.co.za, Tel: 021 401 2002.

Collective Investments Schemes are generally medium to long term investments. The value of your investment may go down as well as up. Past performance is not necessarily a guide to future performance. Nedgroup Investments does not guarantee the performance of your investment and even if forecasts about the expected future performance are included you will carry the investment and market risk, which includes the possibility of losing capital.

Funds are valued daily at 15:00. Instructions must reach us before 14:00 (12:00 for money market funds) to ensure same day value. Prices are published daily on our website and in selected major newspapers.

Our funds are traded at ruling prices and can engage in borrowing and scrip lending. Some portfolios may hold foreign securities including foreign CIS funds. As a result, the fund may face material risks, which could include, foreign exchange risks, macro-economic risks and potential constraints on liquidity and the repatriation of funds, etc. Nedgroup Investments has the right to close funds to new investors in order to manage it more efficiently.

A schedule of all fees, charges and maximum financial planner fees is available on request.

Nedgroup Investments contact details

- Tel 0800 123 263 (RSA only)
- Tel +27 21 412 2003 (Outside RSA)
- Email clientservices@nedgroupinvestments.co.za

For further information on the fund please visit: www.nedgroupinvestments.com