

#### QUARTERLY REPORT: NEDGROUP INVESTMENTS XS

as at 31 December 2019





#### Domestic asset class returns (ZAR)





## Global asset class returns (USD)



#### **SA EQUITY**



Domestic equities were lifted alongside international markets

12.1% 1 year

**7.4%** 3 years

12.3% LT average

#### **SA PROPERTY**



Ended the quarter close to flat, despite losing -2.1% in December

1.9% 1 year

-3.7% 3 years

**11.8%** LT average

#### **GLOBAL EQUITY**



Risk appetite returned to the market and EMs were the best performers

27.3% 1 year

**13.1%** 3 years

8.5% LT average

#### **GLOBAL PROPERTY**



Benefited from lower interest rates and higher risk appetite

23.1% 1 year

9.3% 3 years

6.6% LT average

#### **SA BOND**



Driven by improved emerging market sentiment and robust Rand **10.3%** 1 year

**9.4%** 3 years

6.9% LT average

#### **SA CASH**



As expected, the SARB kept interest rates unchanged in November **6.6%** 1 year

**6.7%** 3 years

5.9% LT average

#### **GLOBAL BOND**



Steepening of yield curves saw safe-haven sovereign bonds under pressure

6.8% 1 year

**4.3%** 3 years

4.6% LT average

#### **US CASH**



Several notable interest rate cuts from US Federal Reserve and ECB

2.76% 1 year

1.9% 3 years

LT average 4.3%

## Exchange rates (Rand spot rate and quarterly change)



8%

#### **US DOLLAR**

R13.98 BRITISH POUND R18.52

The rand took advantage of the reversal in USD strength as well as improved investor sentiment on the back of positive global trade developments and early signs of a stabilisation in some key global economic data.





#### **EURO**

R15.70



Euro also advanced against the US dollar as Brexit uncertainty lifted and manufacturing data showed signs of improvement.

1%

Rand gains against the pound were limited following optimism around a Brexit deal. In addition, most of the pound strength was due to a weaker USD in the run-up to the US Fed's interest rate cut in October.

#### QUARTERLY REPORT: NEDGROUP INVESTMENTS XS

as at 31 December 2019





## Domestic performance drivers





## Global performance drivers





#### **HIGHLIGHTS**

- The work to bring justice to bear continues. Four individuals, including two former Eskom executives were arrested in late December on charges of corruption, fraud and money laundering
- Domestic equities were lifted alongside international markets and domestic bond markets benefitted from improved sentiment towards emerging markets and a robust Rand.
- Incoming Eskom CEO Andre de Ruyter, was asked to start earlier than planned to progress the urgent work of steadying the state-owned utility.



#### **LOW POINTS**

- The intermittent load shedding at the end of the fourth quarter, increased the risk that economic growth would disappoint again.
- Credit ratings agencies Moody's and S&P downgraded the outlook for the sovereign from stable to negative.
- Strikes at national carrier South African Airways saw flights delayed and grounded, as staff and unions sought higher wages. The Government reaffirmed that there are no funds for bailouts and SAA went into voluntary business rescue in December.



#### **HIGHLIGHTS**

- In the UK, the Conservative election victory was taken positively as it
  dealt a fatal blow to the Labour Party's far left "Corbynistas", whilst
  also providing greater clarity over the next stage of Brexit.
- Investor confidence in next year's global and US economic outlook started to improve, helped by growing optimism over a trade deal and strong US job and wage data.
- Almost a year after the initial deal was signed, negotiators reached agreement on the US-Mexico-Canada Agreement, or new NAFTA agreement, moving it towards congressional ratification in the US.



#### **LOW POINTS**

- Hong Kong protests escalated in November, with violence breaking out between anti-government protesters and the police at a local university. The pro-democracy protests started over the proposed extradition law that would enable easier extradition to mainland China but quickly evolved into a debate on the autonomy of Hong Kong and the relationship with China.
- In October, the IMF downgraded the 2019 global growth outlook to 3.0%, the lowest forecast since the global financial crisis, while China reported growth of 6% in Q3, its slowest pace in decades.

See money differently https://nedgroupinvestmentsmultimanager.com/

as at 31 December 2019





### Fund overview

**MAX EQUITY** 

40%

TIME FRAME

min **3** years

**BENCHMARK** 

Inflation +3%

**PEER GROUP** 

**SA Multi-Asset Low Equity** 

**REGULATION 28** 

**Compliant** 

**RISK PROFILE** 

LOW MEDIUM

HIGH

## Fund costs (B)\*

**MANAGEMENT FEE\*** (excl. VAT)

0.85%

**TRANSACTION CHARGES** 

0.07%

**TOTAL EXPENSE RATIO** 

1.07%

**TOTAL INVESTMENT CHARGES** 

1.14%



# Benefits of the XS range

COMPETITIVE **PRICING** 



**PASSIVE AND ACTIVE** UNDERLYING INVESTMENTS



**DIVERSIFIED ACROSS ASSET CLASSES** 



**EFFICIENT** 

TAX ∷≣∷: \$≕

**INVESTMENT EXPERTS** 



ONGOING **DUE DILIGENCE** 



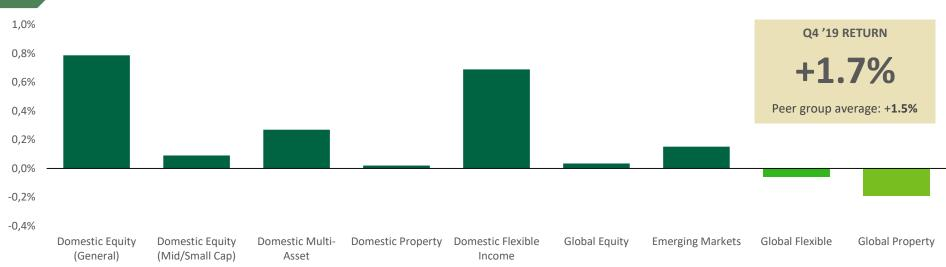
<sup>\*</sup>Includes BOTH multi-manager and underlying fund fees. Both the Total Expense Ratio (TER) and Transaction Costs (TC) of the Fund are calculated on an annualised basis, beginning 01st October 2016 and ending 30 September 2019.

as at 31 December 2019





## XS Fund of Funds performance contribution – Q4 2019





#### **CONTRIBUTORS THIS QUARTER**

- The Nedgroup Investments Flexible Income fund's preference share exposure, yield pick-up from floating rate notes as well as being underweight property contributed to performance.
- The Nedgroup Investments Value fund bounced back in the last quarter, with some of its big positions ending the year well: Aspen (+39%), Sasol (+20%), Capital and Counties (+10%).
- Maintaining a material exposure to domestic equity exposure enabled the FoF to take part in the domestic equity market's strong end to 2019.



#### **DETRACTORS THIS QUARTER**

- The Rand strengthened 8% relative to the US dollar, benefitting from the positive global sentiment. This outweighed the impact of concerns about local electricity supply even tough Eskom continued to implement load-shedding. A weaker USD also provided additional support to the local unit.
- Most managers had no to relatively low exposure to the top performing precious metal stocks: Sibanye Gold (+258% in 2019; +71% Q4); Impala Platinum (+290% in 2019; +51% Q4'19) and Northam Platinum (+186% in 2019; +49% Q4'19).
- Both domestic property managers (Bridge and Prudential) posted close to flat returns this quarter, as December was another difficult month for this sector of the market.

as at 31 December 2019





## Fund performance (B)

**Q4'19 RETURN** 

+1.7%

Peer group average: +1.5%

YTD RETURN

+8.7%

Peer group average: +8.6%

**1YR ANNUALISED RETURN** 

+8.7%

Peer group average: +8.6%

**3YR ANNUALISED RETURN** 

+6.2%

Peer group average:+6.0%

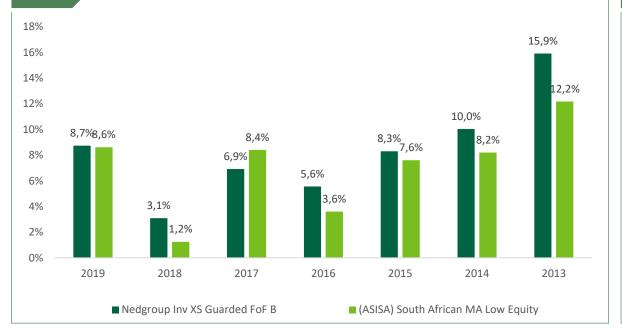
**5YR ANNUALISED RETURN** 

+6.5%

Peer group average: +5.8%

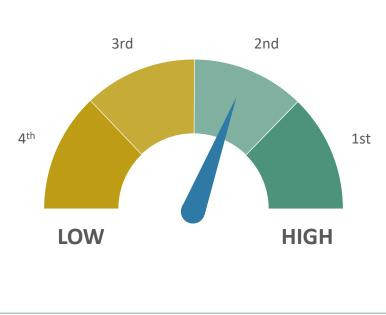


## Calendar year performance





# Peer group quartile ranking: 3Y



as at 31 December 2019





## Risk measures since inception

**ROLLING 3YR RETURN** 

100%

Hit rate: outperforming peer group average

**VOLATILITY** 

4.1%

SA equity market: 14.4%

MAX DRAWDOWN

-4.2%

SA equity market: -40.4%

**SHARPE RATIO** 

0.6

SA equity market: 0.4

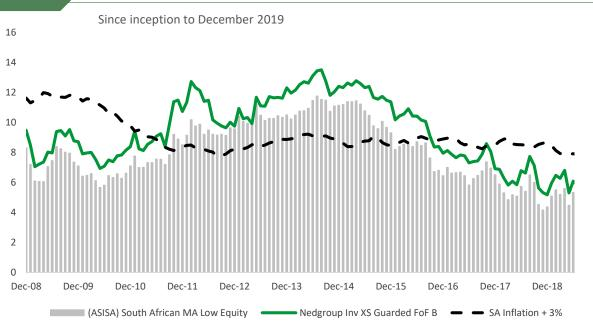
% POSITIVE MONTHS

81%

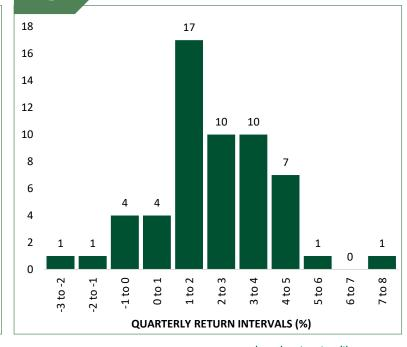
SA equity market: 65%



## Rolling 3-year annualised return







as at 31 December 2019



## Performance across classes

	A CLASS (ALL IN)	B CLASS (LISP)	C CLASS (CLEAN)	PEER GROUP	SA INFLATION + 3%
Q4 2019	1.3%	1.7%	1.6%	1.5%	1.1%
1 YEAR	7.1%	8.7%	8.3%	8.6%	6.7%
3 YEAR	4.6%	6.2%	5.9%	6.0%	7.6%
5 YEAR	4.9%	6.5%	6.1%	5.8%	8.1%



## Costs across classes\*

	MANAGEMENT FEE (excl. VAT)	FINANCIAL PLANNER	TOTAL EXPENSE RATIO	TRANSACTION CHARGES	TOTAL INVESTMENT CHARGES
A Class (all-in)	2.15%	1.00%	2.56%	0.06%	2.62%
B Class (LISP)	0.85%	N/A	1.07%	0.06%	1.13%
C Class (clean)	1.15%	NA	1.42%	0.06%	1.48%

<sup>\*</sup>Includes BOTH multi-manager and underlying fund fees. Both the Total Expense Ratio (TER) and Transaction Costs (TC) of the Fund are calculated on an annualised basis, beginning 01st of October 2016 and ending 30 September 2019.

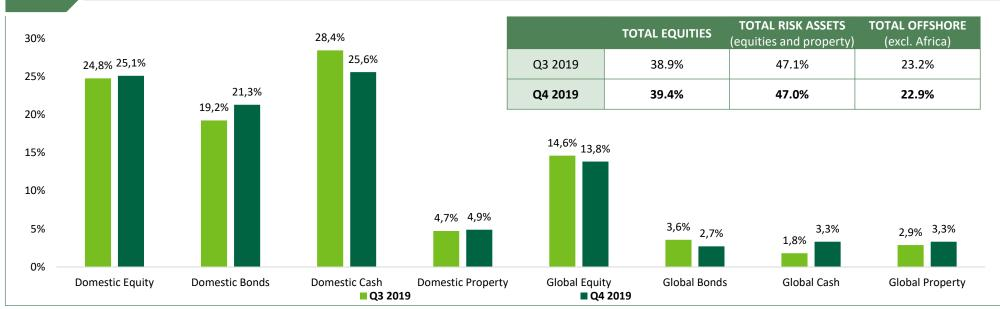
See money differently www.nedgroupinvestmentsmultimanager.com

as at 31 December 2019



# 

## Asset allocation changes





## Summary of recent changes

- The foreign equity overweight was reduced to neutral and the local fixed interest (short duration) increased to overweight in October.
- A healthy allocation to defensive assets remain whilst our neutral position to domestic bonds and domestic property is largely retained.
- The funds are well diversified across all asset classes, with a moderate risk positioning.

as at 31 December 2019





## Asset allocation

**DOMESTIC EQUITY** 



25.1%

**DOMESTIC PROPERTY** 



4.9%

**DOMESTIC FIXED INTEREST** 



46.9%

**FOREIGN EQUITY** 



13.8%

**FOREIGN PROPERTY** 



3.3%

**FOREIGN FIXED INTEREST** 



6.0%



#### Regional exposure





**PURE SA** 



10,9%

**RAND HEDGES** 

25,5%

**DIRECT FOREIGN** 



## Top ten holdings (as a % of fund)



1.7%

1.2%



1.2%



1.1%



1.0%

0.6%

**Standard Bank** 

0.9%



**BRITISH AMERICAN TOBACCO** 

0.7%

**FIRSTRAND** 

0.7%

0.7%

RICHEMONT

santam prosus

as at 31 December 2019






## Domestic asset class positioning



## Global asset class positioning




#### **DOMESTIC EQUITY**



25.1%

- Pockets of opportunity have opened up in the market, but are not without risks.
- Broadly balanced: rand-hedge exposure exists, with a meaningful tilt towards domestic-facing companies.

#### DOMESTIC PROPERTY



4.9%

- Neutral position retained. Preference for active management/stock selection.
- Within the active component, we remain invested in small/mid-sized domestically focused firms; with SAPY index heavyweights present via the enhanced tracker holding.

#### **GLOBAL EQUITY**



13.8%

- Room for earnings growth still exists; as well as the availability of reasonable levels of the equity/bond premium.
- International opportunities offering diversification, access to higher growth (e.g. EM) and risk adjusted returns, not just protection against rand weakness.

#### **GLOBAL PROPERTY**



3.3%

- Overweight commercial property companies focused on offices and data centres, but underweight those specialising in residential and retail.
- Also positioned for concerns around the impact of technology disruption.

#### DOMESTIC BOND



21.3%

- Attractive yields and rewards for local risks, however mindful of global risk factors.
- Playing the interest rate cycle through our duration positioning given increased volatility.

#### **DOMESTIC CASH**



25.6%

- The exposure to defensive assets remains prudent given the geopolitical risks that still exist.
- Provides consistent return profile.
- The healthy cash balance also provides optionality (dry powder) should opportunities arise

#### **GLOBAL BOND**



2.7%

- Underweight global bonds in general. Global government bond yields declined on concerns that global growth is now decelerating.
- · Minor exposure to EM bonds.

#### **GLOBAL CASH**



3.3%

 Cash positions remain as the underlying managers look for compelling, idiosyncratic opportunities.

See money differently www.nedgroupinvestmentsmultimanager.com

as at 31 December 2019





## Domestic: fund manager exposures

Equity General: 18.3%









Small/Mid Cap Equity: 3.4%



**PRIDGE** 





Passive Multi-Asset: 19.7%











# Global: fund manager exposures

Veritas
— Asset
Management

ARDEVORA

Emerging Markets Equity: 2.3%



Flexible Multi-Asset: 2.4%



Property: 3.1%

RESOLUTION CAPITAL

as at 31 December 2019





## Disclaimer

Nedgroup Collective Investments (RF) Proprietary Limited is the company that is authorised in terms of the Collective Investment Schemes Control Act to administer the Nedgroup Investments unit trust portfolios. Unit trusts are generally medium to long term investments. The value of your investment may go down as well as up. Past performance is not necessarily a guide to future performance. Nedgroup Investments does not guarantee the performance of your investment and even if forecasts about the expected future performance are included you will carry the investment and market risk, which includes the possibility of losing capital. Unit trusts are traded at ruling prices and can engage in borrowing and scrip lending. Certain unit trust funds may be subject to currency fluctuations due to its international exposure. Nedgroup Investments has the right to close unit trust funds to new investors in order to manage it more efficiently. A schedule of fees and charges and details of our awards are available on request from Nedgroup Investments. A fund of funds may only invest in other unit trust funds, that levy their own charges, which could result in a higher fee structure. Nedgroup Investment Advisors (Pty) Ltd (the 'Investment Manager') an authorised as a financial services provider under the Financial Advisory and Intermediary Services Act (FSP No. 1652), is the appointed Investment Manager of the Management Company.

Certain Nedgroup Investments unit trust portfolios include international assets, whereby a change in the exchange rates may cause the value of those investments to rise and fall. Excessive withdrawals from the portfolio may place the portfolio under liquidity pressures and that in such circumstances a process of ring-fencing of withdrawal instructions and managed pay-outs over time may be followed.

Please note that Nedgroup Collective Investments (RF) Proprietary Limited is not authorised to and does not provide financial advice. This presentation is of a general nature and intended for information purposes only. It is not intended to address the circumstances of any investor and cannot be relied on as legal, tax or financial advice, either express or implied. Whilst we have taken all reasonable steps to ensure that the information in this document is accurate and current on an ongoing basis, Nedgroup Investments shall accept no responsibility or liability for any inaccuracies, errors or omissions relating to the information and topics covered in this presentation. Nedgroup Collective Investments (RF) Proprietary Limited is a member of the Association for Savings & Investment SA (ASISA).