




see money differently





As at 30 September 2024

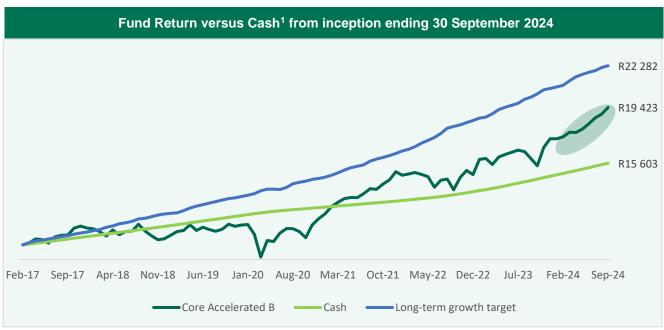


Plenty of drama, but the Story is still the same

The third guarter of 2024 was marked by significant volatility across global markets, driven by a mix of disappointing earnings, weakening economic data, and shifting central bank policies, before concluding with a notable recovery in risk assets. Over the quarter, the Nedgroup Investments Core Accelerated Fund increased by 6.2%.

The table below compares an investment in Nedgroup Investments Core Accelerated Fund to a bank deposit (cash) investment and its growth target over various time periods. For every R10 000 invested in the Nedgroup Investments Core Accelerated Fund at inception (28 February 2017), you would have R19 423 at the 30th of September 2024. This is higher than the R15 603 you would have achieved had you invested your money in bank deposits (cash) over the same period. The green circle in the chart below, highlights the recent market recovery, which helps to contextualise the returns experienced in the past few years.

Value of R10,000 investment in Nedgroup Investment Core Accelerated Fund versus Cash ¹ and the Growth target						
	3 Months	1 Year	3 Years	5 Years	7 Years	Inception 28 February 2017
Growth of fund (after fees) (Growth in %)	R10 619 6.2%	R12 200 22.0%	R14 065 12.0% p.a.	R17 540 11.9% p.a.	R18 194 8.9% p.a.	R19 423 9.1% p.a.
Growth of cash (Growth in %)	R10 201 2.0%	R10 823 8.2%	R12 108 6.6% p.a.	R13 194 5.7% p.a.	R15 002 6.0% p.a.	R15 603 6.0% p.a.
Growth target (inflation+6%) (Growth in %)	R10 209 2.1%	R11 069 10.7%	R14 027 11.9% p.a.	R17 042 11.2% p.a.	R20 965 11.2% p.a.	R22 282 11.1% p.a.



The Nedgroup Investment Core Accelerated Fund is designed for investment periods of 7 years and longer as it has a high exposure to shares (90%). This means that it can experience significant fluctuations over shorter periods but in the long-term has a growth target of 6% above inflation (around 12% per year), as demonstrated in the chart above.

The Nedgroup Investments Core Accelerated Fund has fallen short of this target since inception. However, history demonstrates that two-thirds of a fund such as the Nedgroup Investments Core Accelerated Fund would have achieved its long-term growth target of 6% above inflation (around 12% per year) over any 7-year period. In fact, as the time horizon extends, so the risk of underperforming this target decreases.

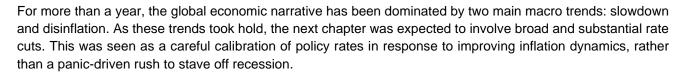
¹ We used the STeFI call deposit rate for cash returns



Page 2



Economic and market review



Global equity and bond markets ended the third quarter on a positive note, buoyed by policy makers setting a favourable tone for risk assets. While markets anticipated the first interest rate cut from the US Federal Reserve (US Fed) in September, incoming data led to adjustments in the expected size of the cut. Meanwhile, China delivered significant monetary policy stimulus and committed to further fiscal support. Equity markets firmed in response, and bond markets broadly benefited from lower yields.

Earlier this year, the US seemed to diverge from the global trend of disinflation and rate cuts. However, as noted in our June update, "US inflationary pressures are increasingly narrow and, given a normalizing labour market and anchored inflation expectations, the disinflation process is set to resume." For the second consecutive quarter, global forecasts remained largely unchanged. This stability might seem at odds with the considerable market volatility experienced, particularly during an acute episode in early August. However, this volatility reflects uncertainty about timing rather than direction. Notably, the steady retreat in oil prices has helped offset concerns about rising shipping costs and weak demand from China.

In August, US headline inflation declined to 2.5% year-over-year, slightly below expectations, while core inflation remained steady at 3.2%. Producer prices also fell, coming in below expectations. The US Fed cut the policy rate by 50 basis points, a more significant move than many had anticipated. The median forecast for the interest rate trajectory over the forecast period also declined, indicating more cuts are expected. Federal Reserve Chair Jerome Powell described the decision as a "recalibration" of policy.

Elections remain a key source of uncertainty. With the US heading to the polls in early November, the next update should provide a clearer sense of policy direction. Kamala Harris's takeover of the Democratic nomination has shifted the probabilities of the election outcome but does not appear to materially affect policy risks as long as congressional chambers remain split. A Democratic or Republican sweep, however, would have significant consequences across most asset classes, with opposite implications for the USD and mixed results for equities. The presidential race remains a coin toss, but a split Congress is likely.

The fiscal-monetary policy mix will largely determine the slope of the yield curve. Assuming a soft landing and no near-term recession, we foresee the yield curve driven by macro fundamentals in most election scenarios. A Democratic sweep could be negative for equities due to more expansive regulation and potential tax increases for corporations and higher income earners.

In the eurozone, growth forecasts have fluctuated within a tight range since last December. The region is slowly emerging from the shock of the Ukraine war, but progress is hampered by poor performance in its largest economy. Easing inflation has allowed the European Central Bank (ECB) to cut interest rates by 25 basis points each in June and September. It remains to be seen whether the ECB will move again in October or wait until December. Inflation has notably decreased to 2.2% year-over-year in August but may tick up again due to base effects.

In South Africa, second-quarter GDP met expectations, growing by 0.4%. The absence of loadshedding and improvements in logistics supported production, while increased consumer spending boosted expenditure. The current account narrowed, supported by an improved goods trade surplus. Business and consumer confidence improved in the third quarter, influenced by cautious optimism around the government of national unity, lower inflation, and the prospect of lower interest rates. The South African Reserve Bank (SARB) cut its key lending rate by 25 basis points, the first cut in this cycle. Domestic assets delivered positive results in the third quarter, with the FTSE/JSE All Bond Index gaining 3.9% and the Rand appreciating against the US dollar by 3.1%. Local equity markets also strengthened, with the FTSE/JSE All Share gaining 4.0%, and the property sector continued its recovery, making it the best-performing asset class over this period.





Nedgroup Collective Investments (RF) Proprietary Limited is the company that is authorised in terms of the Collective Investment Schemes Control Act to administer the Nedgroup Investments unit trust portfolios. Unit trusts are generally medium to long term investments. The value of your investment may go down as well as up. Past performance is not necessarily a guide to future performance. Nedgroup Investments does not guarantee the performance of your investment and even if forecasts about the expected future performance are included you will carry the investment and market risk, which includes the possibility of losing capital. Unit trusts are traded at ruling prices and can engage in borrowing and scrip lending. Certain unit trust funds may be subject to currency fluctuations due to its international exposure. Nedgroup Investments has the right to close unit trust funds to new investors in order to manage it more efficiently. A schedule of fees and charges and details of our awards are available on request from Nedgroup Investments. A fund of funds may only invest in other unit trust funds, that levy their own charges, which could result in a higher fee structure. Nedgroup Investment Advisors (Pty) Ltd (the 'Investment Manager') an authorised as a financial services provider under the Financial Advisory and Intermediary Services Act (FSP No. 1652), is the appointed Investment Manager of the Management Company.

Certain Nedgroup Investments unit trust portfolios include international assets, whereby a change in the exchange rates may cause the value of those investments to rise and fall. Excessive withdrawals from the portfolio may place the portfolio under liquidity pressures and that in such circumstances a process of ring-fencing of withdrawal instructions and managed pay-outs over time may be followed.

Please note that Nedgroup Collective Investments (RF) Proprietary Limited is not authorised to and does not provide financial advice. This presentation is of a general nature and intended for information purposes only. It is not intended to address the circumstances of any investor and cannot be relied on as legal, tax or financial advice, either express or implied. Whilst we have taken all reasonable steps to ensure that the information in this document is accurate and current on an ongoing basis, Nedgroup Investments shall accept no responsibility or liability for any inaccuracies, errors or omissions relating to the information and topics covered in this presentation. Nedgroup Collective Investments (RF) Proprietary Limited is a member of the Association for Savings & Investment SA (ASISA).

